

WINTER CONVENTION, ONE TAP AWAY.







Keep the agenda and speaker details at your fingertips add us to your home screen now!





8TH ANNUAL MEETING & WINTER CONVENTION

2023 EVENT SPONSORS



COPPER SPONSOR





8[™] ANNUAL MEETING & WINTER CONVENTION

2023 CORPORATE PARTNERS

DIAMOND





















































Exploring Manufacturing Competitiveness in West Virginia

Ted Abernathy, Economic Leadership LLC









Working in 29 states

Statewide Competitiveness Strategies (CT, HI, CO, LA, NE, NH)

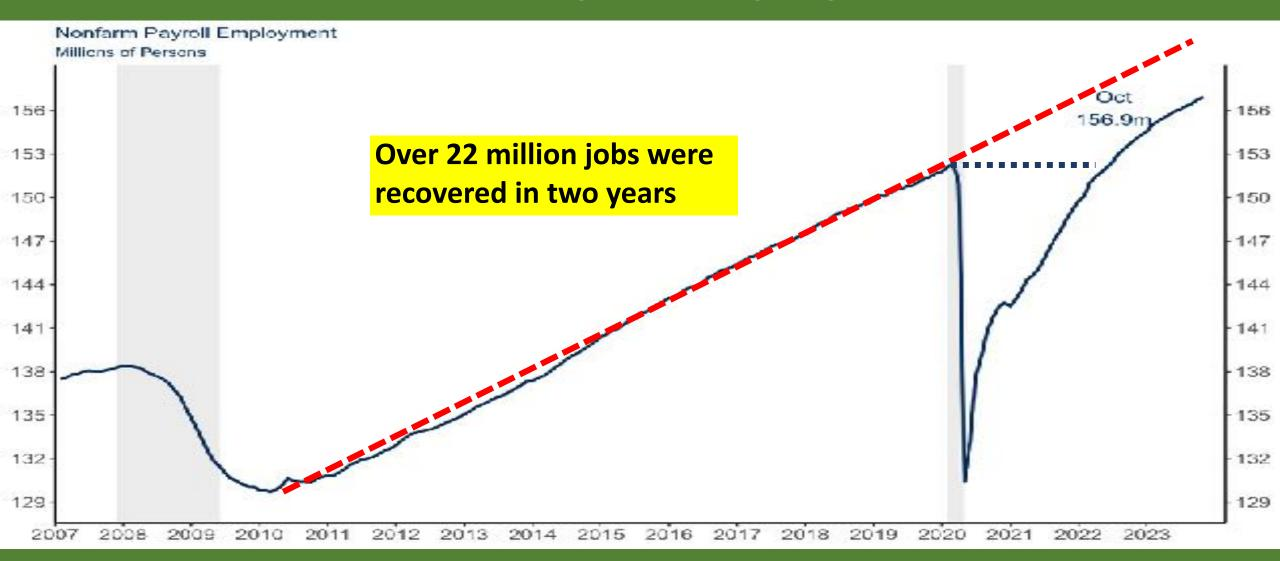
Locational Analysis for Companies Future Trend Analysis (trendspotting)

- Specialized Research
 - Workforce (LA)
 - Public Safety (MO)
 - Manufacturing (VA)
 - Technology (CO)
 - Transportation (MO)
 - Immigration (NE)
 - Financial Services (NY)
 - Health &Safety (FL)

State and Local Economic Strategies
Group Leadership Assessments
Corporate Communications

www.econleadership.com

Nonfarm Payroll Employment





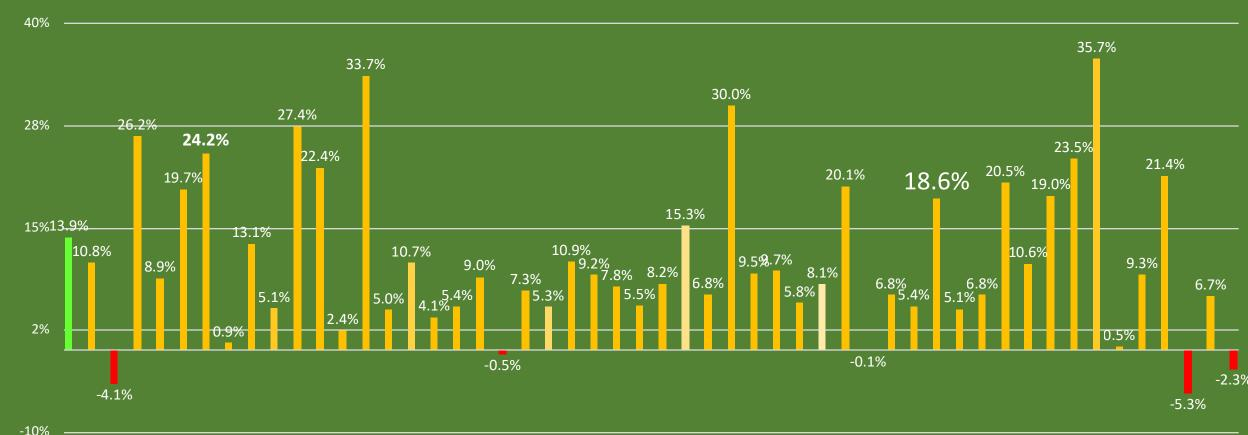
USA Nonfarm Payroll Employment Monthly Growth in Thousands

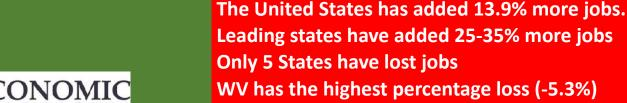






Change in Average Annual Jobs 2012-2022







Source: Bureau of Labor Statistics QCEW

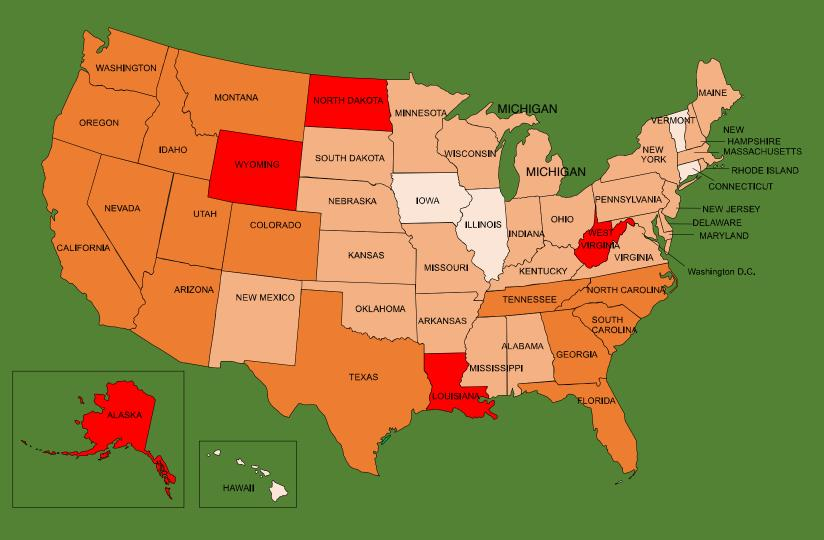
Change in Average Annual Jobs 2012-2022

Growth over 15%

Growth 5% to 15%

Growth under 5%

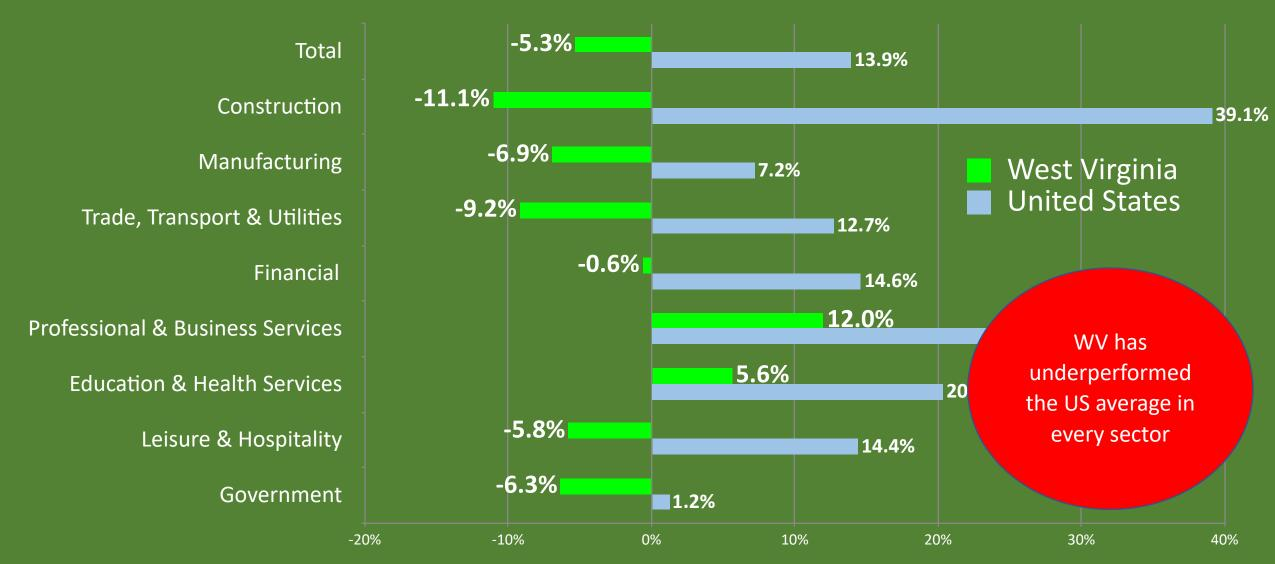
Losing Jobs





10 Year Job Gains By Sector for WV and U.S.

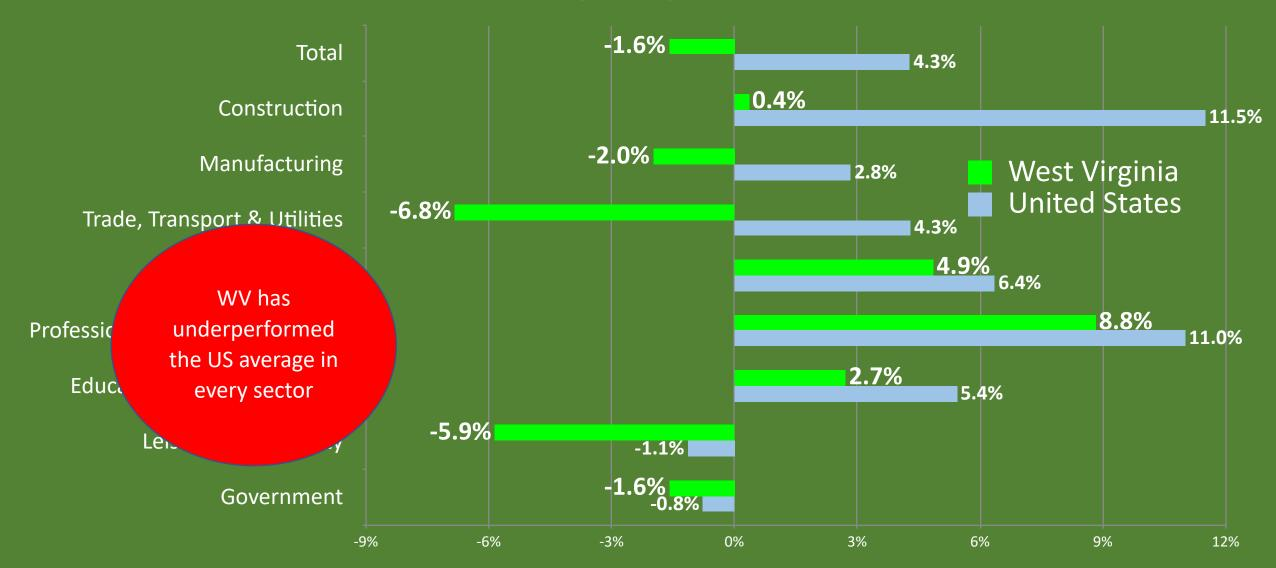
2012-2022





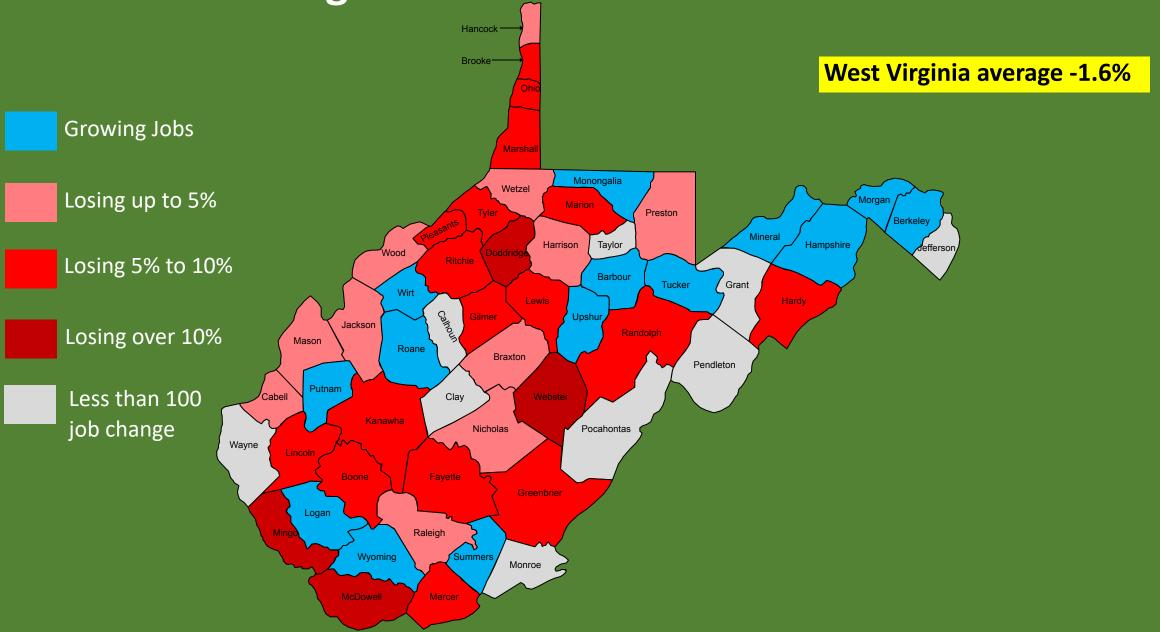
5 Year Job Gains By Sector for WV and U.S.

2017-2022





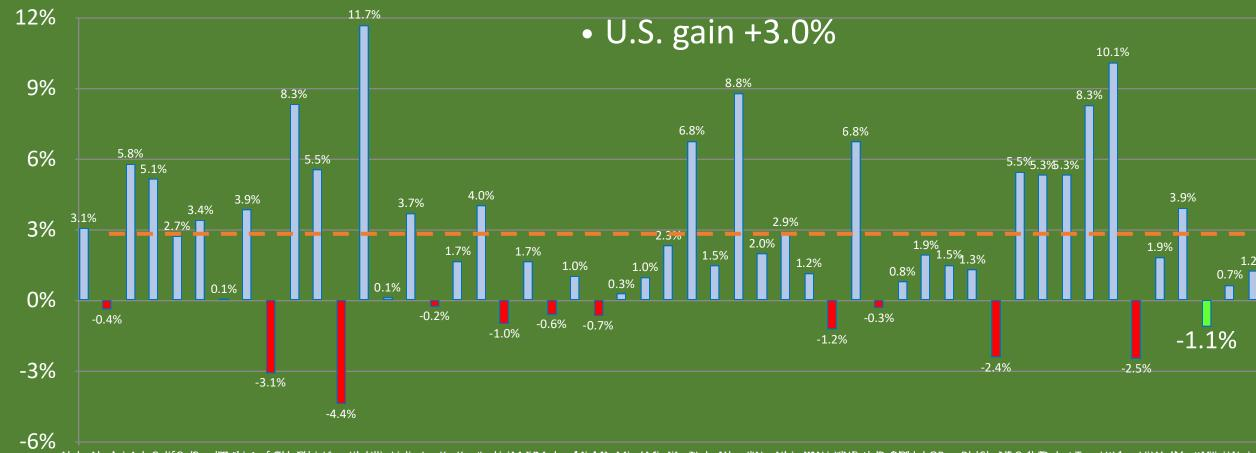
West Virginia 5 Year Job Growth 2017-2022



Source: Lightcast 2023.4

All States Since Start of Covid

Total Non-Farm Employment Percentage Change Feb 2020 to October 2023

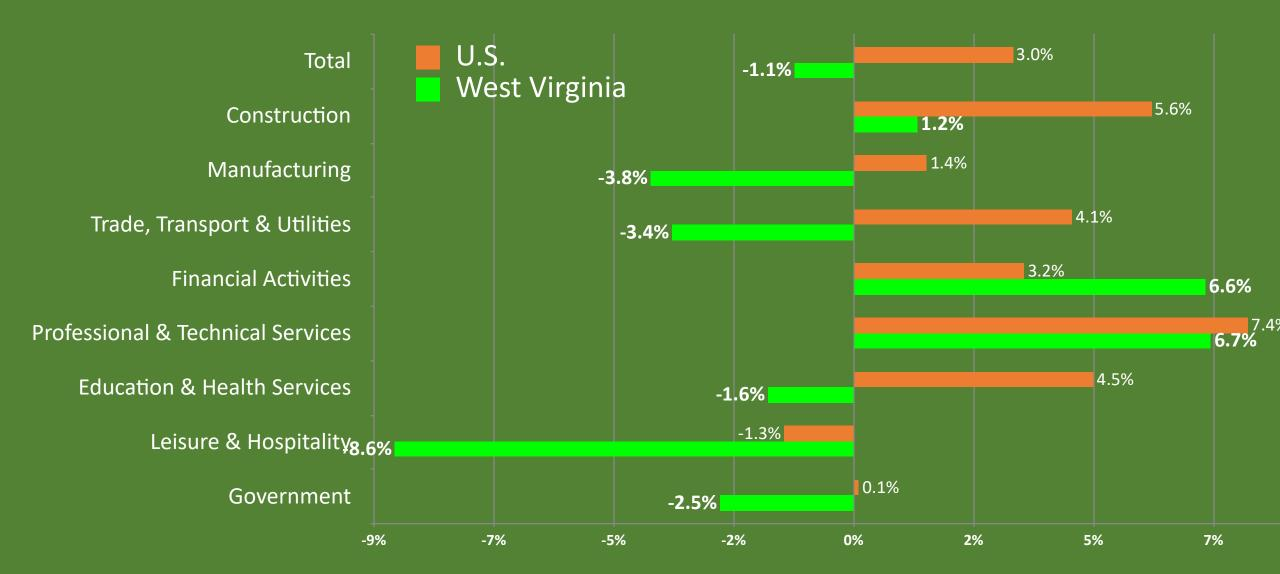






Nonfarm Employment Change by Sector for WV & US

February 2020 – October 2023

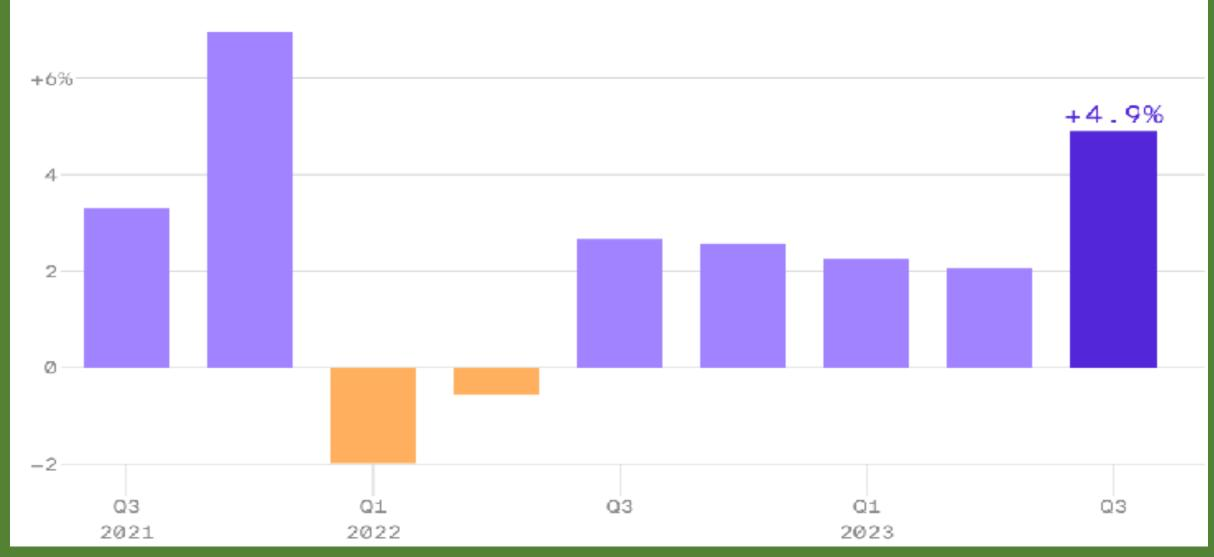




Source: US Bureau of Labor Statistics
Nonfarm Payroll Employment

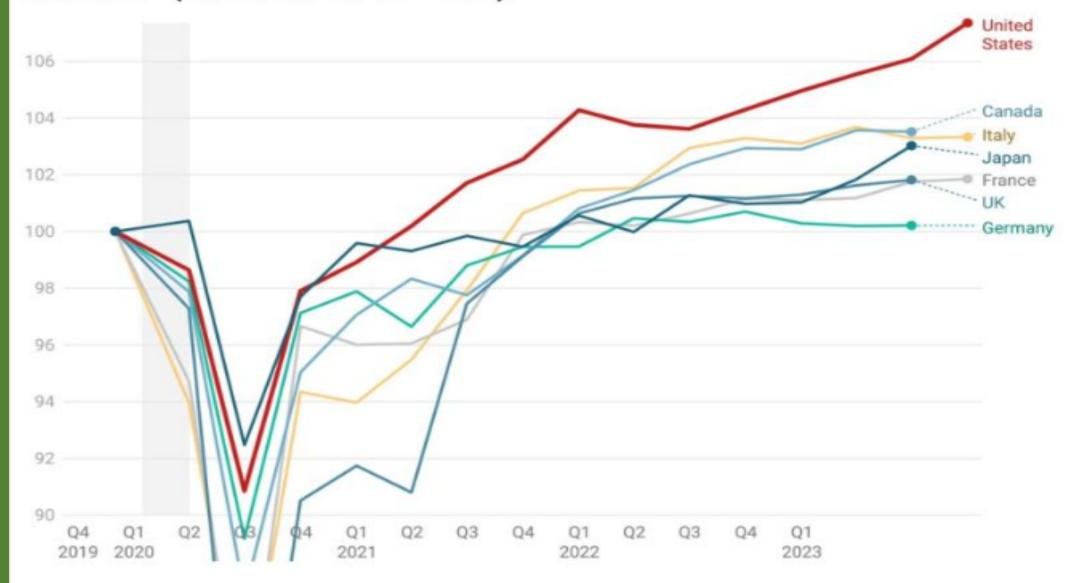
Change in U.S. real GDP

Annualized rate; Quarterly, Q3 2021 to Q3 2023





Real GDP (Index: Q4 2019 = 100)

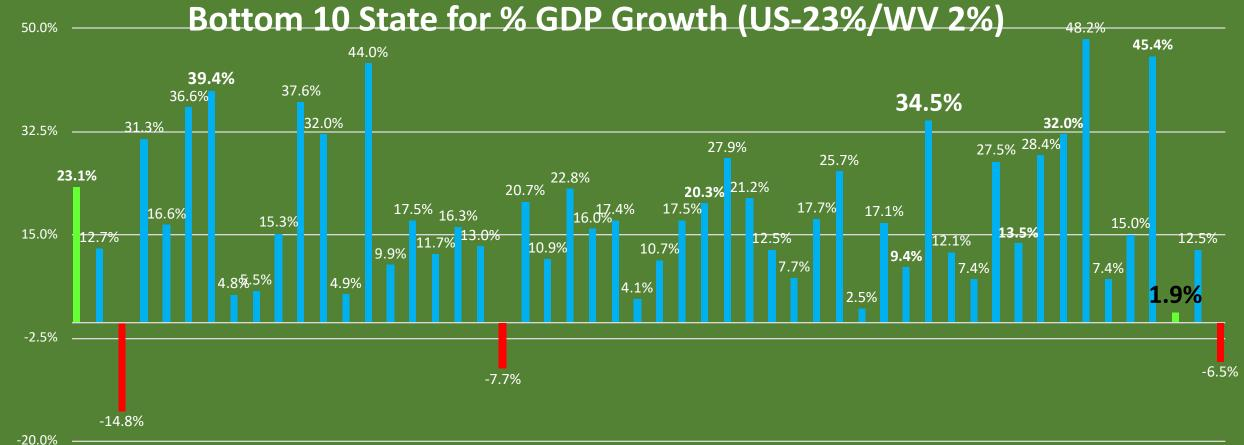




Source: Country statistical agencies accessed through Bloomberg. • Created with Datawrapper



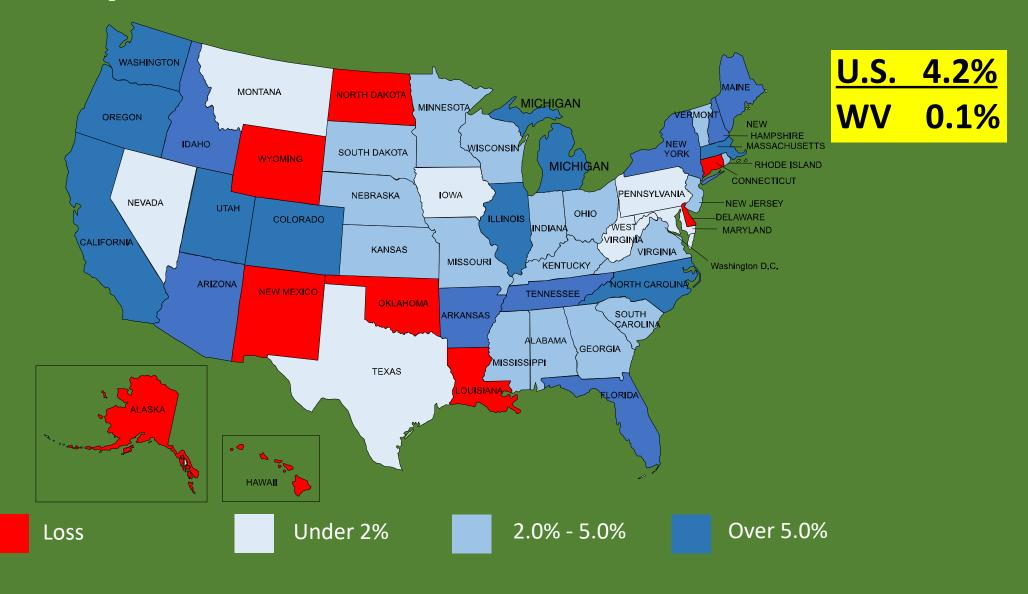
10 Year Change in GDP 2012 - 2022



UnitedAS bitatakhaska zArkaccalino Drando tako ordina no dibetria otta of Ecologica dibetria dibin bislia no what reservice is in a what



GDP Per Capita Three Year % Growth 2019 - 2022





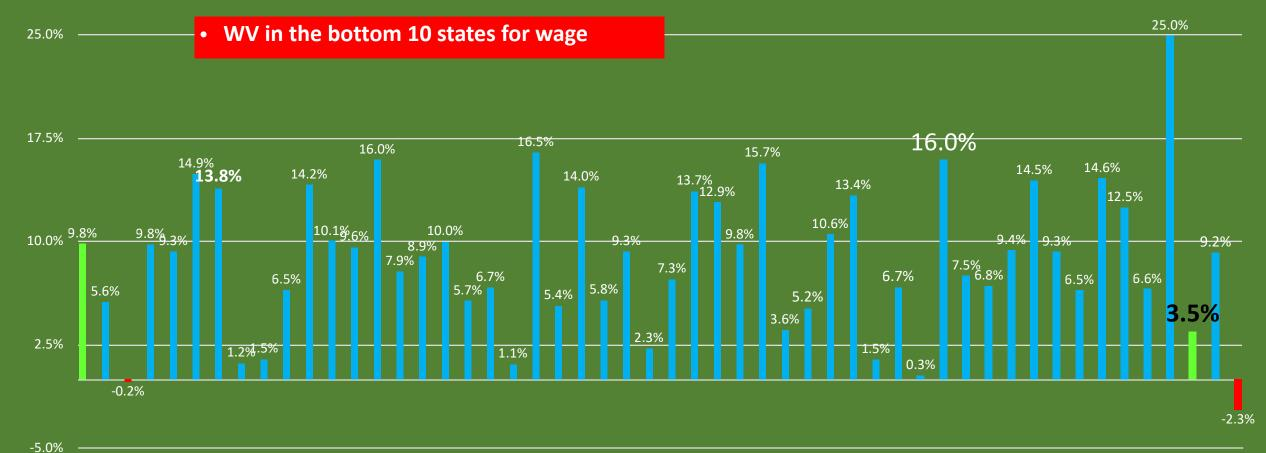
West Virginia Compared to US Average







Change in Average Annual Wage 2012-2022





Average Annual Wage 2022 Adj for Value of \$100

Below the National Average Adjusted Wage- Bottom 10 States



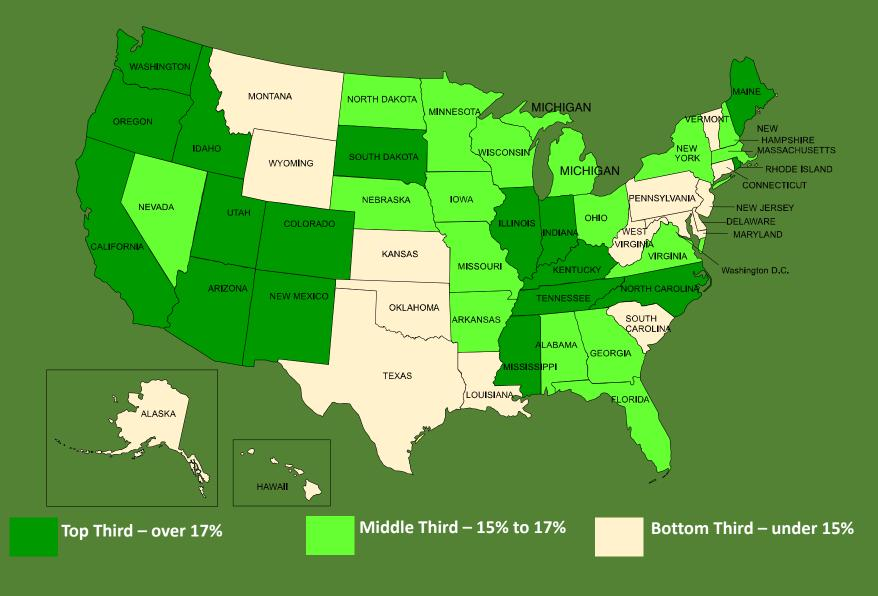


Source: Bureau of Labor Statistics QCEW & GOBankingRates.com

Per Capita Personal Income 2019 - 2022

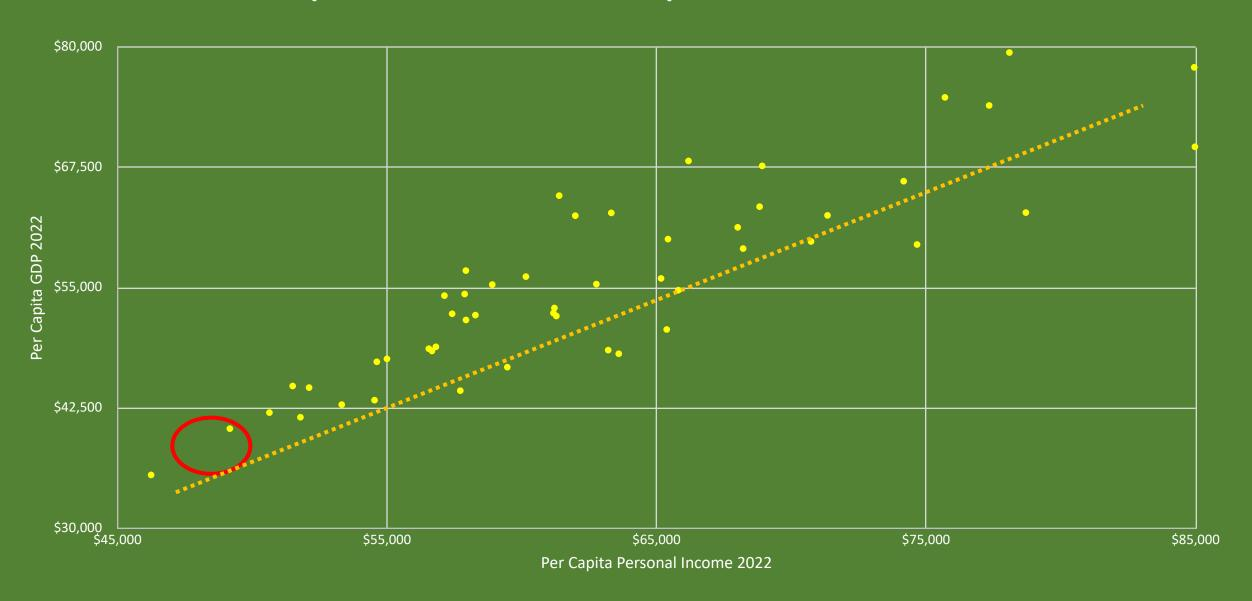
U.S. 16.3%

WV 14.5%



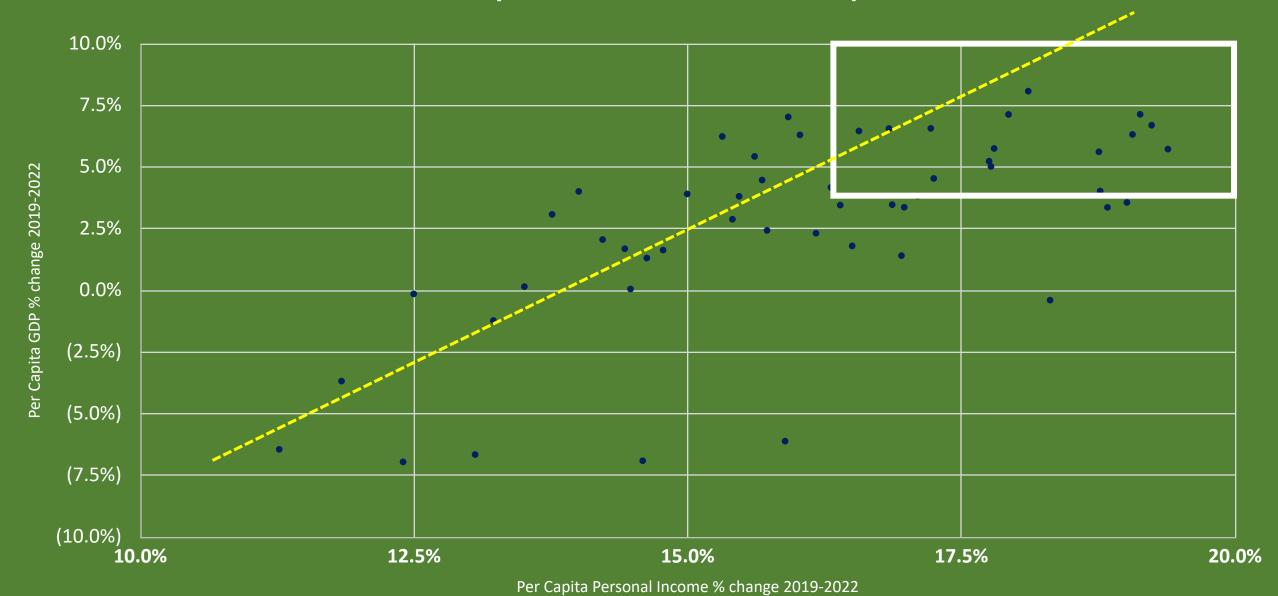


Per Capita GDP vs Per Capita Personal Income



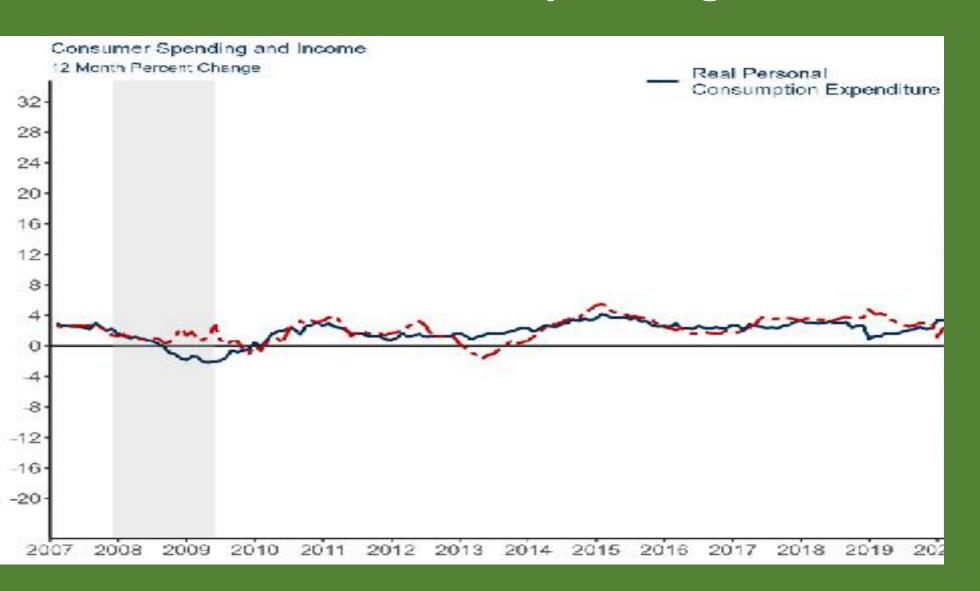


3 Year Growth in Per Capita GDP vs Per Capita Personal Income



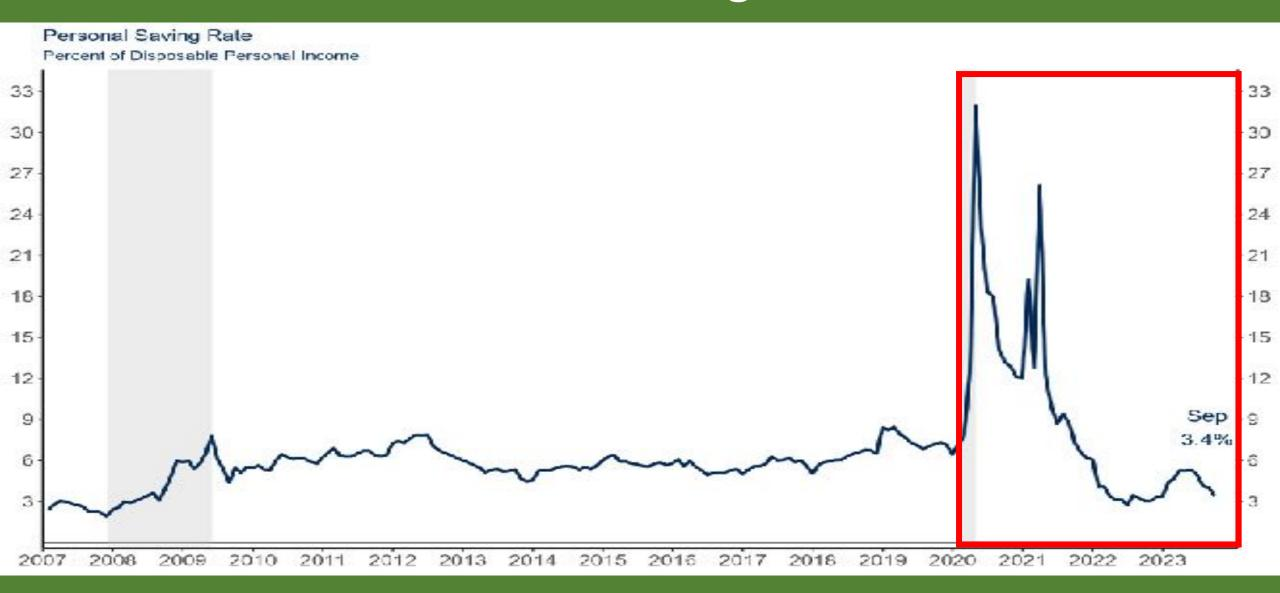


Consumer Spending and Income

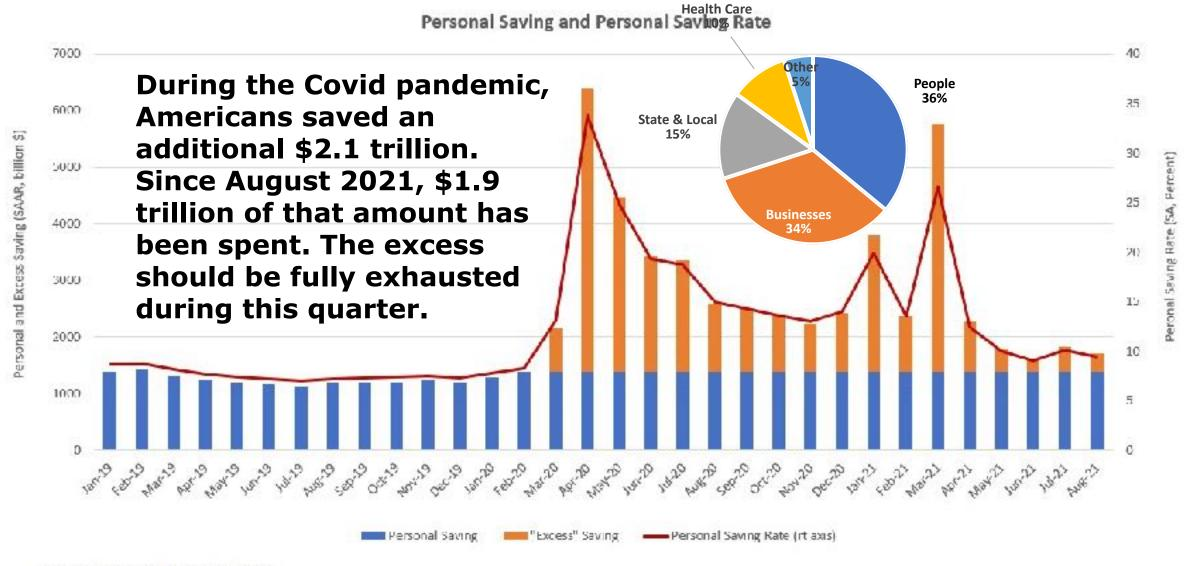




Personal Saving Rate







SOUNCE: Bureau of Leonomic Analysis



Change in Personal Consumption Expenditures Price Index

Monthly from a year ago; September 2003 to September 2023





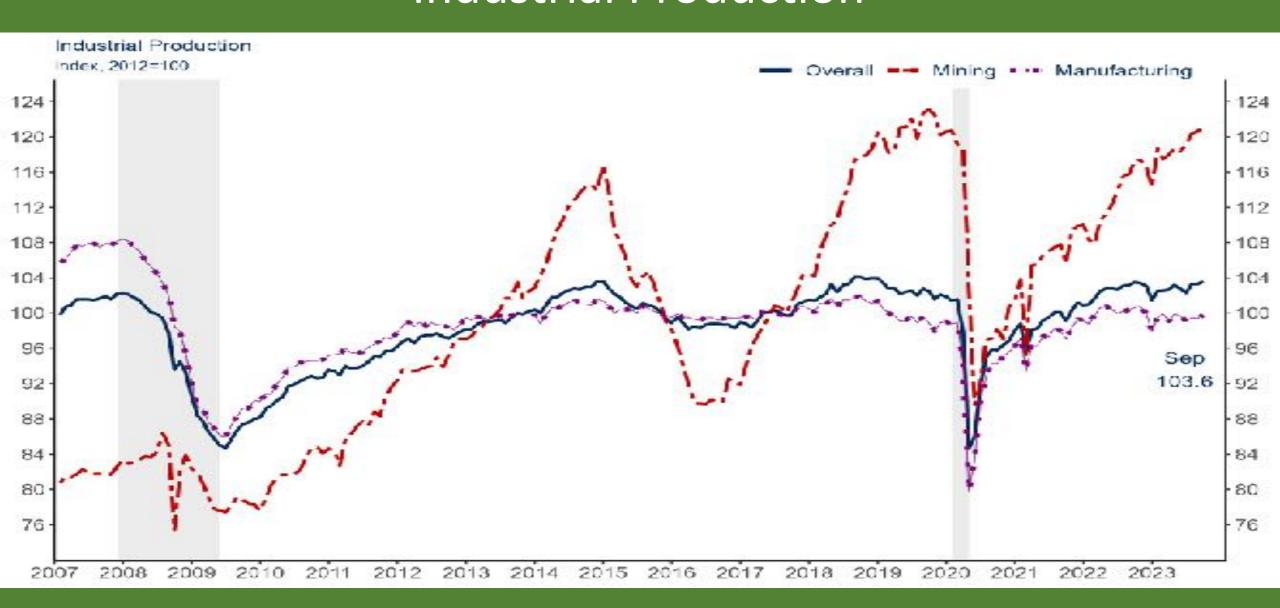
Consumer Price Index Percent Change Oct 2022 – Oct 2023





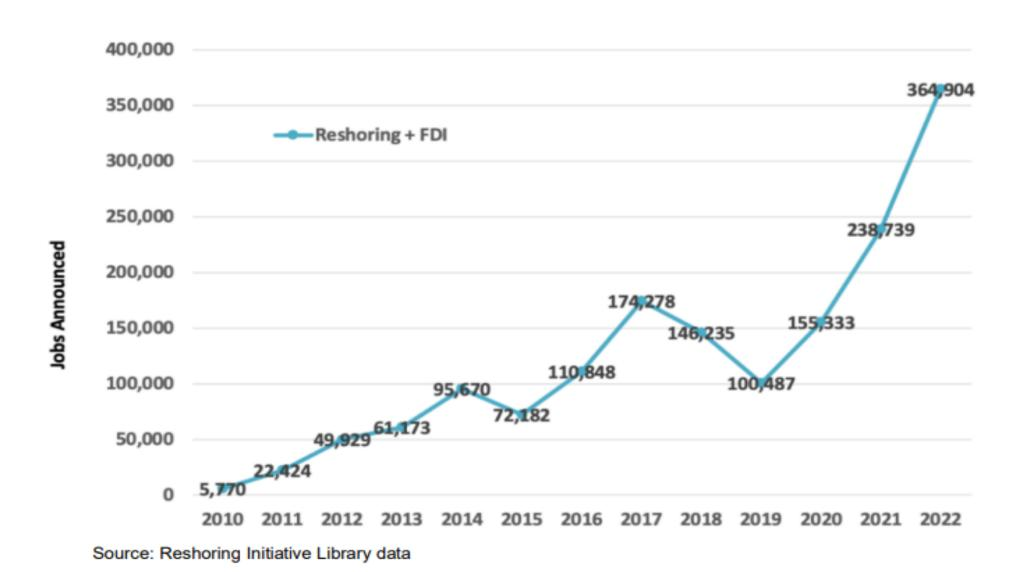


Industrial Production





Manufacturing Job Announcements per Year, Reshoring + FDI, 2010 thru 2022

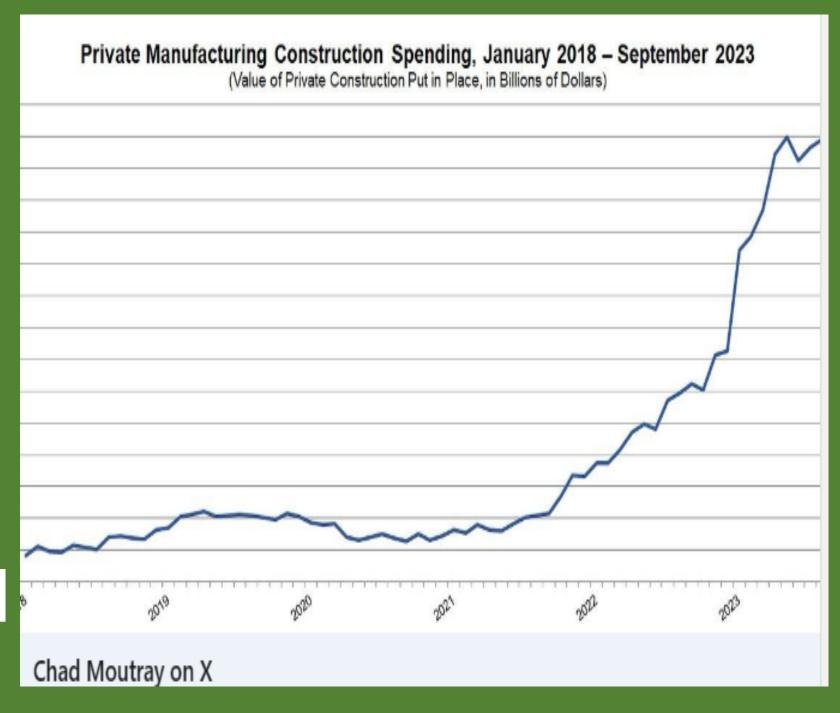




"Manufacturing construction put in place has soared dramatically, up 62.5% year-overyear, as the sector continues to make significant increases in the capacity in the United States."







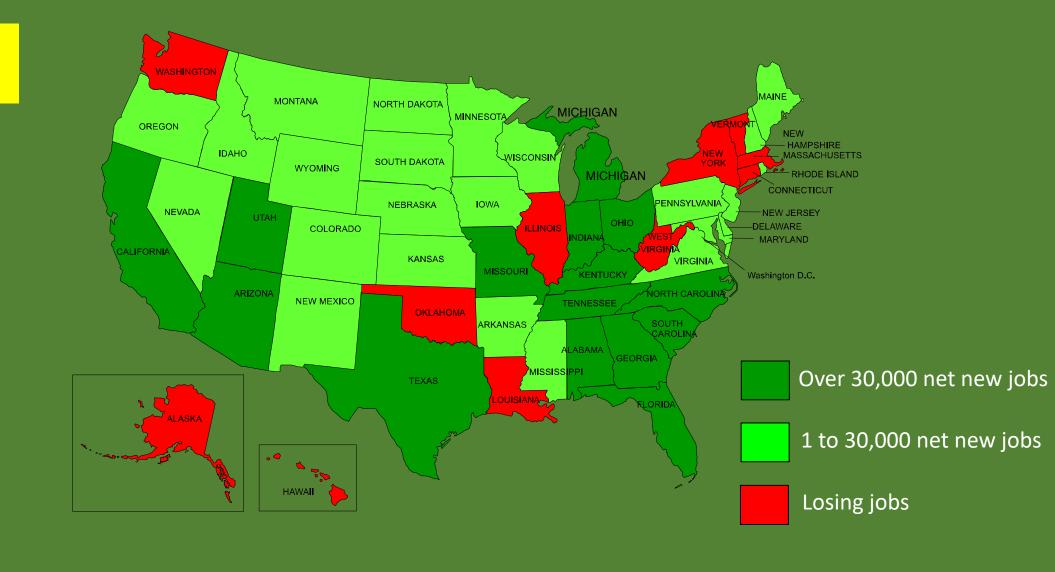
| Exhibi | Exhibit 2a Reshoring + FDI by Industry, 2022 vs. 2019 | | | | | |
|--------|--|---------|-----------|-----|-----|--|
| 2022 | | | | | | |
| Rank | Industry Jobs Companies % of jobs | | % of jobs | | | |
| 1 | Components | 151,905 | 381 | 42% | 4% | |
| 2 | Computer & Electronic Products | 93,445 | 375 | 26% | 13% | |
| 3 | Chemicals | 28,350 | 303 | 8% | 11% | |
| 4 | Transportation Equipment | 25,938 | 146 | 7% | 34% | |
| 5 | 5 Medical Equipment & Supplies | | 105 | 4% | 4% | |
| 6 | Apparel & Textiles | 10,674 | 138 | 3% | 6% | |
| 7 | Primary Metal Products | 9,569 | 49 | 3% | 3% | |
| 8 | Machinery | 5,971 | 88 | 2% | 3% | |
| 9 | Food & Beverage | 4,408 | 44 | 1% | 2% | |
| 10 | Miscellaneous, Including Hobbies | 3,863 | 25 | 1% | 1% | |
| 11 | Castings/Foundries - Subset of Primary Metal Products | 3,450 | 20 | 1% | 1% | |
| 12 | Fabricated Metal Products | 2,984 | 33 | 1% | 5% | |
| 13 | Plastic & Rubber Products | 2,913 | 36 | 1% | 3% | |
| 14 | Wood & Paper Products | 2,815 | 21 | 1% | 4% | |
| 15 | Nonmetallic Mineral Products | 2,276 | 26 | 1% | 1% | |
| 16 | Furniture and Related Products | 1,880 | 30 | 1% | 3% | |



Change Manufacturing Jobs 2013-2023

U.S. 8.7%

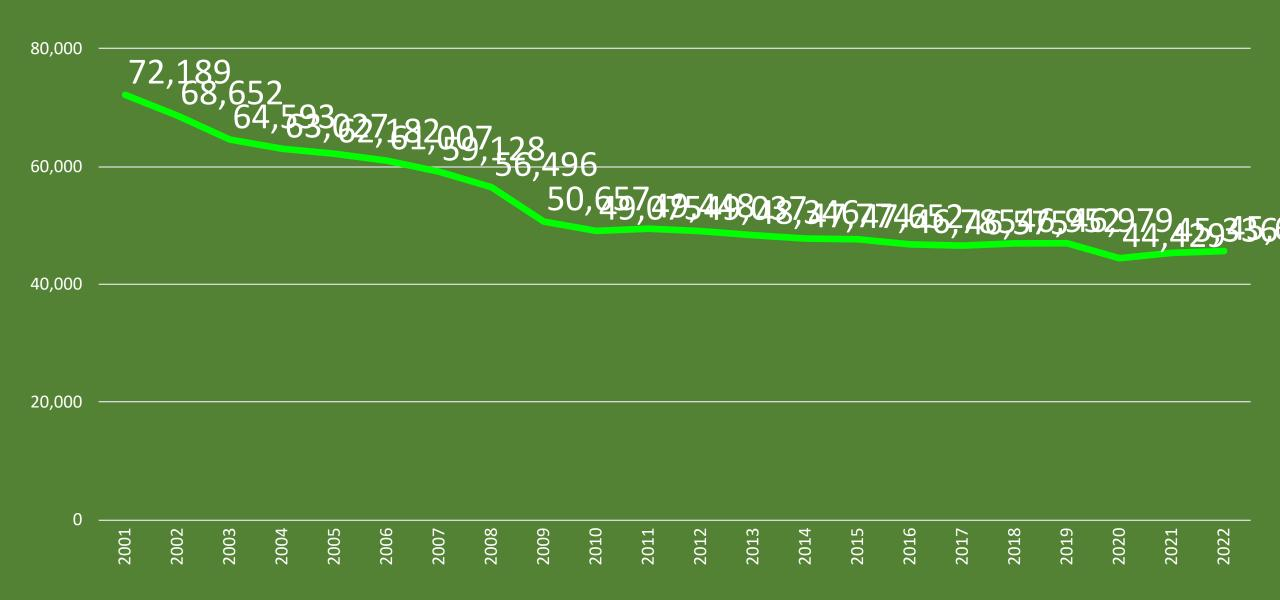
WV -3.1%





Source: Lightcast 2023.3

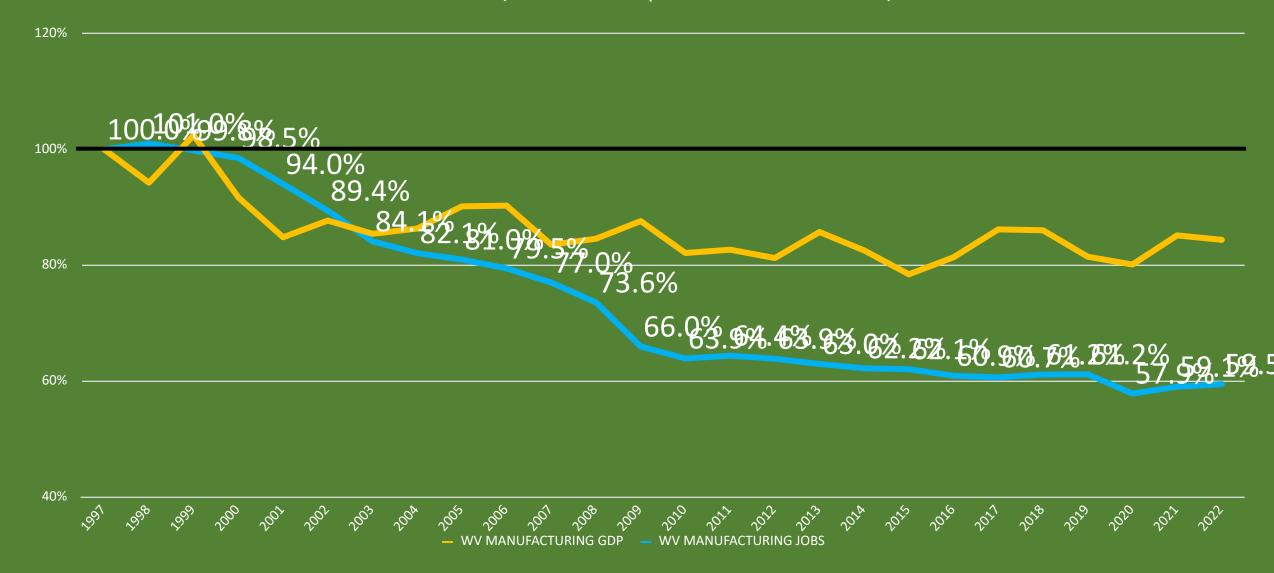
West Virginia Manufacturing Jobs 2001 – 2022





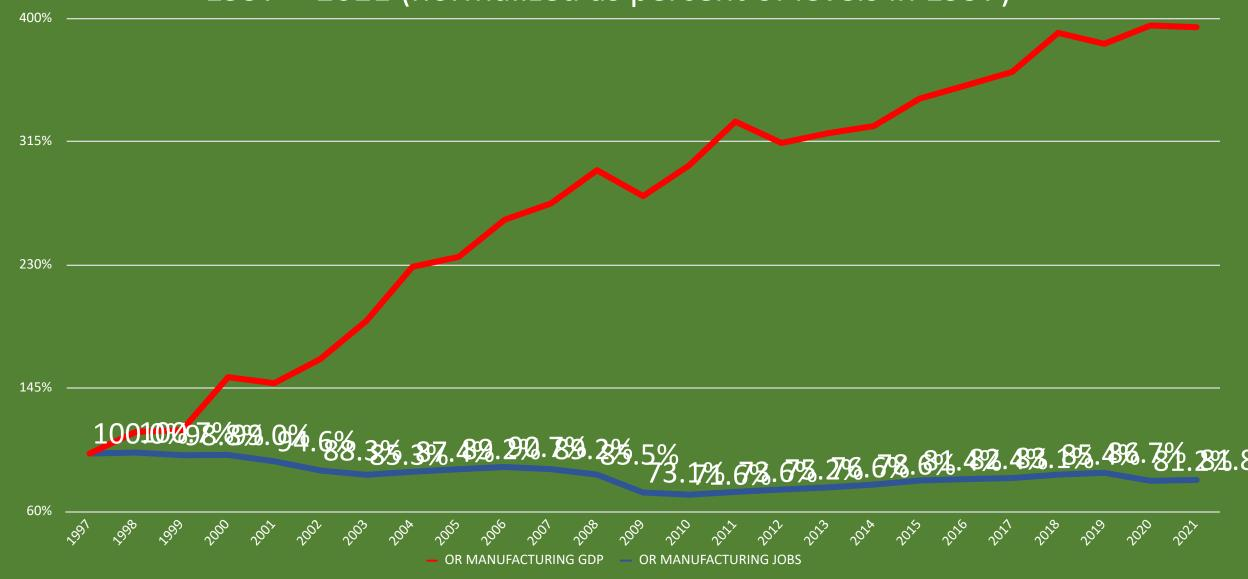
West Virginia Manufacturing Jobs and Manufacturing GDP Growth

1997 – 2022 (normalized as percent of levels in 1997)





Oregon Manufacturing Jobs and Manufacturing GDP Growth 1997 – 2021 (normalized as percent of levels in 1997)





Source: US Bureau of Labor Statistics QCEW US Bureau of Economic Analysis GDP

In 2017, our 1st rankings, West Virginia was ranked 50th. It was ranked 46th in the latest.

The business climate has improved from 46th to 31st and infrastructure from 36th to 15th.

Top 10 States

1)Utah 2) North Carolina 3)Tennessee 4)Idaho 5)Texas 6)Florida 7) Virginia 8)Kentucky 9)Arizona 10)Georgia

| | 2023 OVERALL STATE | RANKINGS | | | | |
|-----|--------------------|----------|-----------|-----------|------------|-----------|
| | | BUSINESS | | INFRA- | | ECONOMIC |
| | | CLIMATE | WORKFORCE | STRUCTURE | INNOVATION | STRENGTH |
| | | 3 | 2 | 3 | 11 | 8 |
| | North Carolina | 1 | 3T | 18 | 6 | 19 |
| 3T | Tennessee | 6T | 20 | 22 | 19 | 7 |
| | Idaho | 5 | 21 | 12 | 15T | 21 |
| 5 | Texas | 20 | 26 | 6 | 7 | 16 |
| 6 | Florida | 9 | 15 | 14 | 12 | 26 |
| | Virginia | 6T | 6 | 7 | 34 | 35 |
| 8 | Kentucky | 15T | 24 | 9 | 40 | 1 |
| | Arizona | 12 | 27 | 27T | 13 | 11 |
| 10 | Georgia | 24T | 13 | 13 | 15T | 30T |
| | Nebraska | 17 | 5 | 24 | 33 | 18 |
| 12 | New Hampshire | 29 | 3T | 33 | 21 | 13T |
| 13 | Indiana | 14 | 7 | 41 | 35 | 5 |
| | Colorado | 27 | 1 | 50 | 3 | 28 |
| | South Dakota | 2 | 18 | 5 | 44 | 40 |
| | Washington | 31T | 8 | 49 | 1 | 22 |
| | Michigan | 15T | 34 | 40 | 20 | 2 |
| | North Dakota | 8 | 19 | 1 | 47 | 39 |
| 19 | Wisconsin | 34 | 11T | 34T | 27T | 10 |
| | Kansas | 35 | 30 | 8 | 32 | 13T |
| | New Jersey | 49 | 11T | 23 | 8 | 29 |
| | lowa | 43 | 14 | 19 | 43 | 3T |
| | Wyoming | 4 | 23 | 27T | 36T | 34 |
| | Ohio | 18 | 28 | 36 | 25 | 17 |
| | Oregon | 36T | 46 | 25T | 4 | 13T |
| | California | 50 | 25 | 42T | 2 | 6 |
| | Maryland | 38 | 17 | 10 | 15T | 46 |
| | Missouri | 10 | 40 | 39 | 14 | 24T |
| | Mississippi | 13 | 45 | 17 | 42 | 11 |
| | Connecticut | 33 | 10 | 37 | 23 | 30T |
| | New Mexico | 21 | 47 | 2 | 18 | 45 |
| | Vermont | 39 | 16 | 11 | 27T | 42 |
| | Alabama | 26 | 39 | 27T | 36T | 9 |
| | Massachusetts | 40 | 9 | 48 | 5 | 36 |
| | South Carolina | 19 | 37T | 34T | 29 | 20 |
| | Pennsylvania | 46 | 31 | 21 | 10 | 32 |
| | Illinois | 48 | 22 | 45 | 24 | 3T |
| | Montana | 22 | 33 | 4 | 36T | 48 |
| | Minnesota | 47 | 32 | 16 | 26 | 27 |
| | Delaware | 28 | 29 | 32 | 30 | 37 |
| | Oklahoma | 11 | 43 | 20 | 41 | 43 |
| | New York | 44T | 37T | 30T | 9 | 41 |
| | Arkansas | 23 | 41 | 30T | 45 | 23 |
| 44 | Maine | 36T | 44 | 38 | 22 | 24T |
| | | 247 | 26 | A 7 | 24 | 20 |
| | West Virginia | 31T | 50 | 15 | 50 | 44 |
| | Rhode Island | 41 | 35 | 44 | 38 | 4/ |
| | Hawaii | 30 | 42 | 42T | 49 | 49 |
| 48T | | 42 | 49 | 25T | 46 | 50 |
| 50 | Louisiana | 44T | 48 | 46 | 48 | 33 |
| | | | 45 | | | 1 |
| | | | top 15 | | | bottom 15 |
| | | | | | | |

Top Site Selection Issues 2023

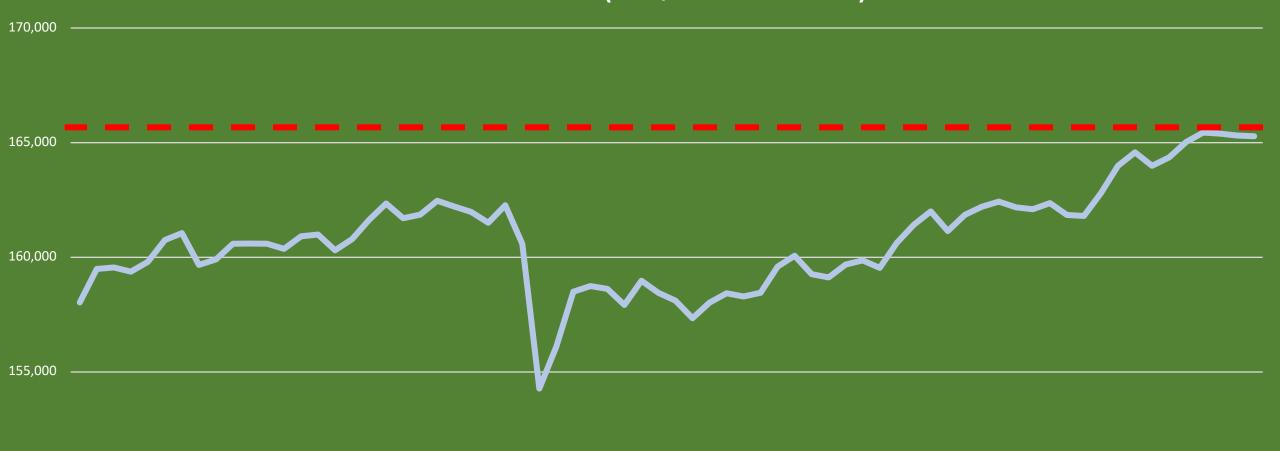
- 1-Availability of Skilled Labor
- 1-Energy Availability
- 3-Labor Costs (tie)
- 3-Proximity to Major Markets
- 3-State and Local Incentives
- 6-Energy Costs
- 7-Highway Accessibility
- 7-Proximity to Suppliers
- 7-Availability of Land
- 10-Expedited/fast-tracked Permitting
- **10-Construction Costs**





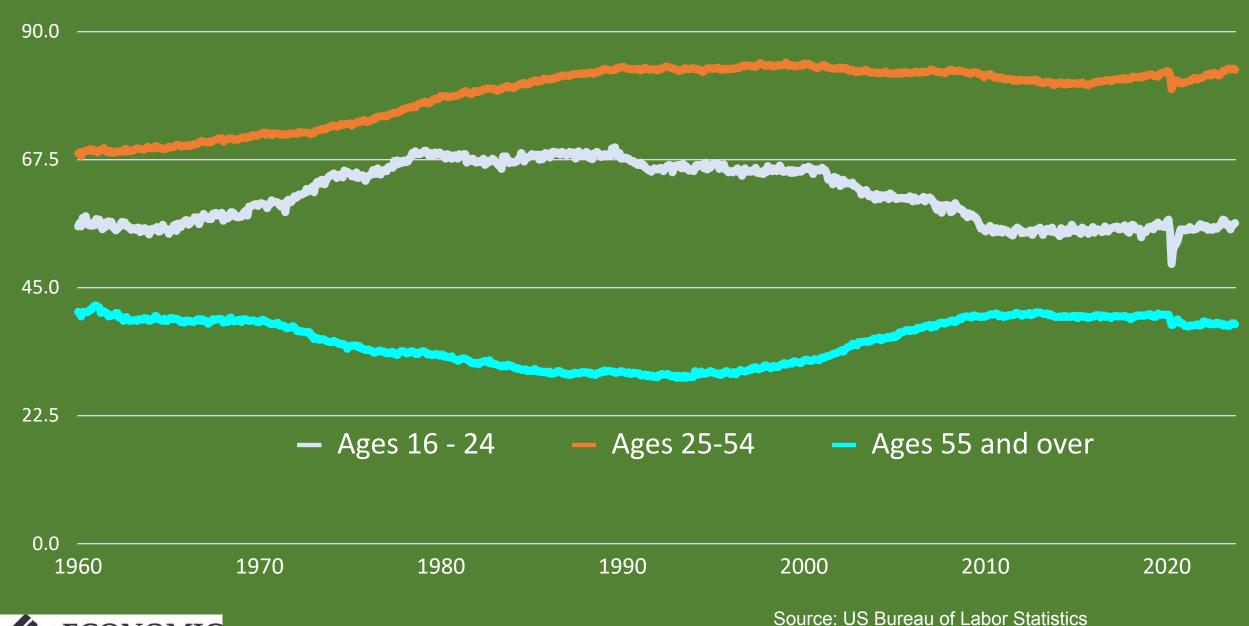
U.S. Labor Force

18 & older (in \$thousands)





US Labor Force Participation Rate 1960 - 2023







Women's labor force participation is at 57.2%, back to the February 2020 rate and more women work today than anytime in history.



Percent Chamge in the labor Force, Last 12 Months versus Previous 12 Months 8% -Total 6% Foreign Born —Native 4% 2% 0% -2% -4% 2016 - Jan 2007 - Jul 2008 - Jan 2008 - Jul 2009 - Jan 2009 - Jul 2010 - Jul 2011 - Jan 2011 - Jul 2013 - Jan 2013 - Jul 2015 - Jul 2016 - Jul 2018 - Jul 2019 - Jan 2019 - Jul 2020 - Jan 2020 - Jul 2021 - Jan 2010 - Jan 2012 - Jan 2012 - Ju 2014 - Jan 2014 - Jul 2015 - Jan 2017 - Jan 2018 - Jan 2017 - Ju



Gad Levanon

Chief Economist at The Burning Glass Institute



Workforce: A Throttle on American Growth

Last year Economic Leadership completed a national study- the lack of workers, and workers with specific skills has slowed growth in our economy!

Ted Abernathy

Economic Leadership

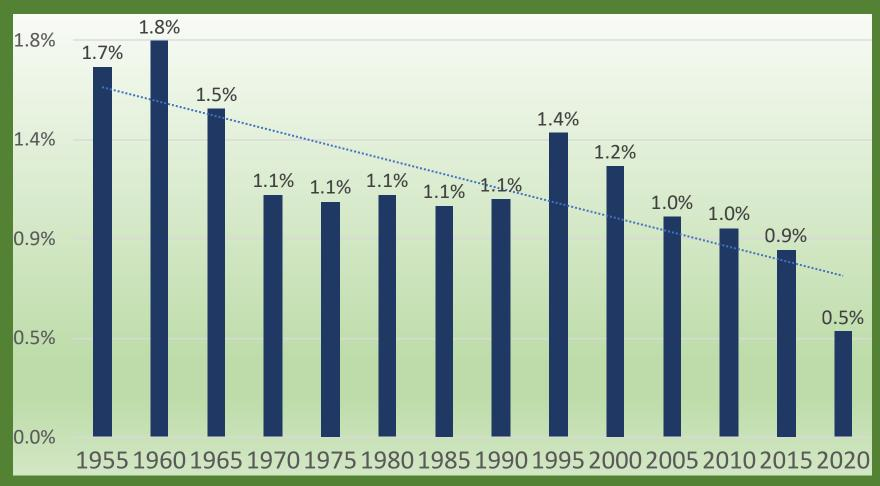
A 50-State Scan of Business Efforts to Address the National Workforce Challenge



August 2022

US Population Growth Rate

1960 US Fertility Rate-3.7 children-2020 it was 1.6 children



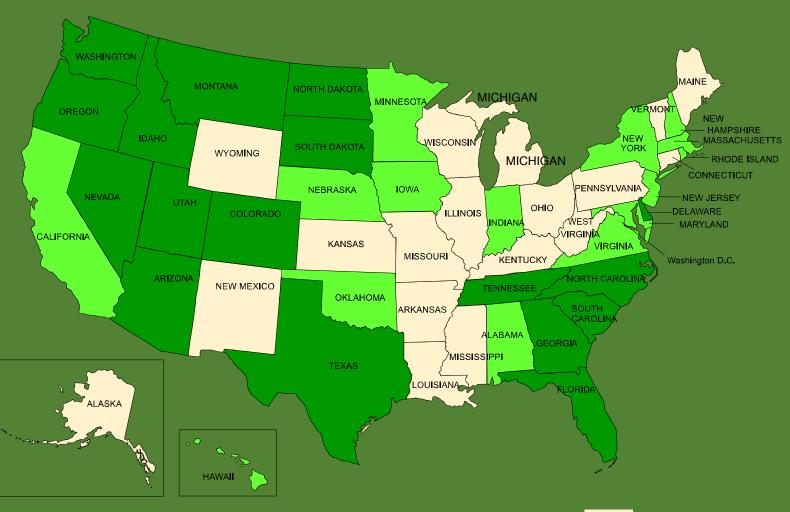




Population 10 Year Annual Growth Rate



People are voting with their feet





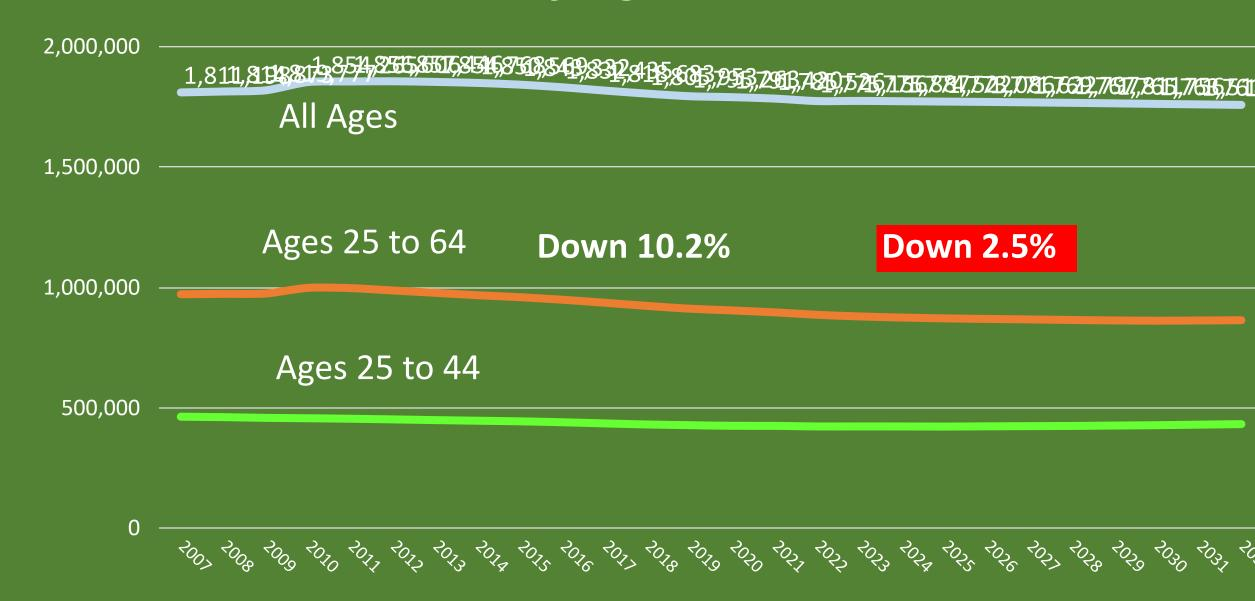
Middle Third – 0.4% to 0.8%



Bottom Third – under 0.4%

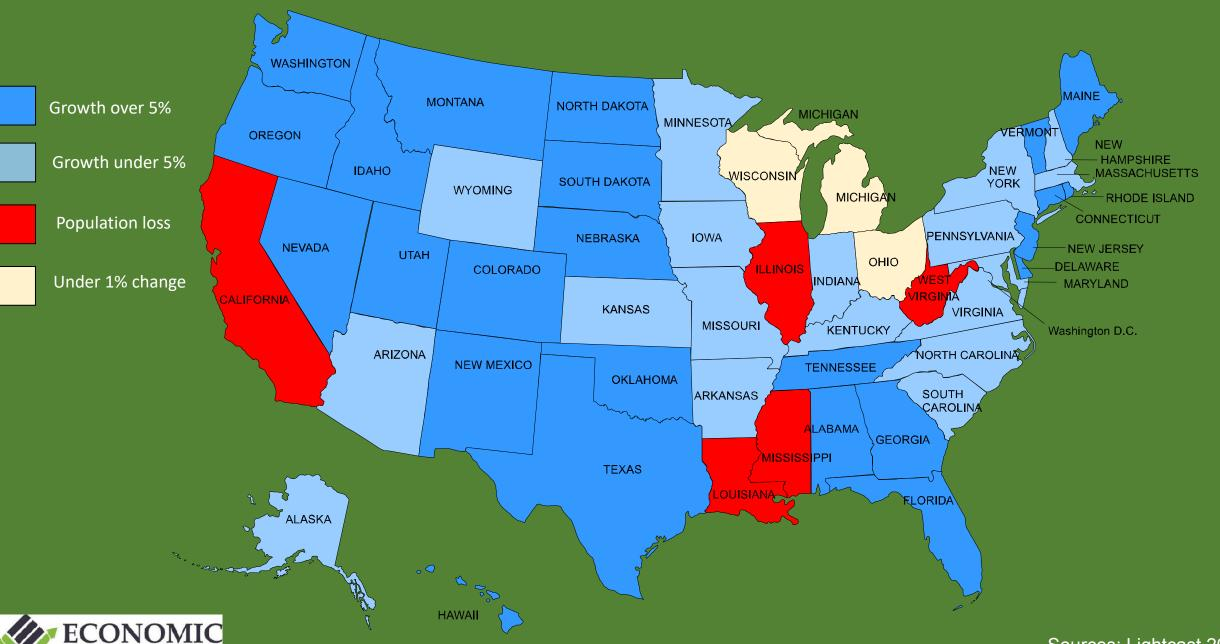


WV Population by Age Group 2007-2032





Projected Population Change 2022-2032 Ages 25-64

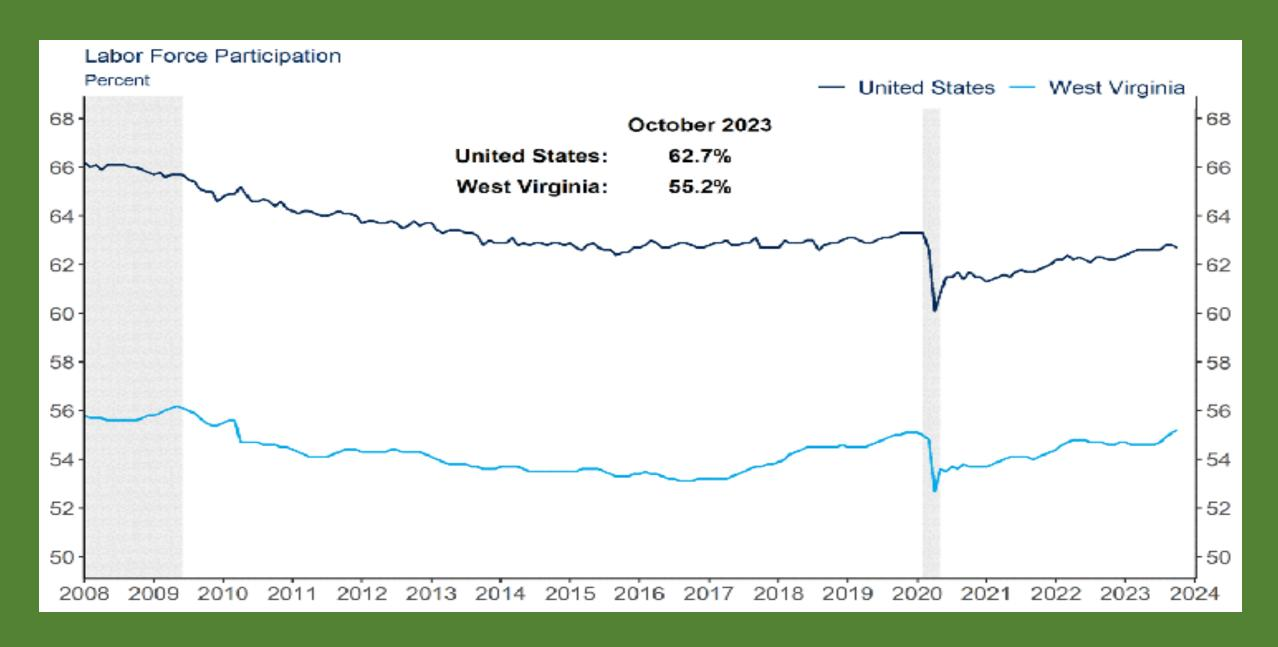


Projected Population Change 2022–2032 Ages 25-64 Brooke-**West Virginia average -2.5% Growing Population** Marshall Monongalia Losing up to 10% Marion Berkelev Mineral Taylor Harrison Hampshire Wood Losing 10% to 20% Tucker Grant Lewis Hardy Gilmer Upshur Jacksor Losing over 20% Randolph Mason Roane **Putnam** Fewer than 100 Webster Kanawha people change Nicholas Lincoln Boone Fayette Greenbrier Logan Raleigh Wyoming Monroe McDowell Mercer

Source: Lightcast 2023.4

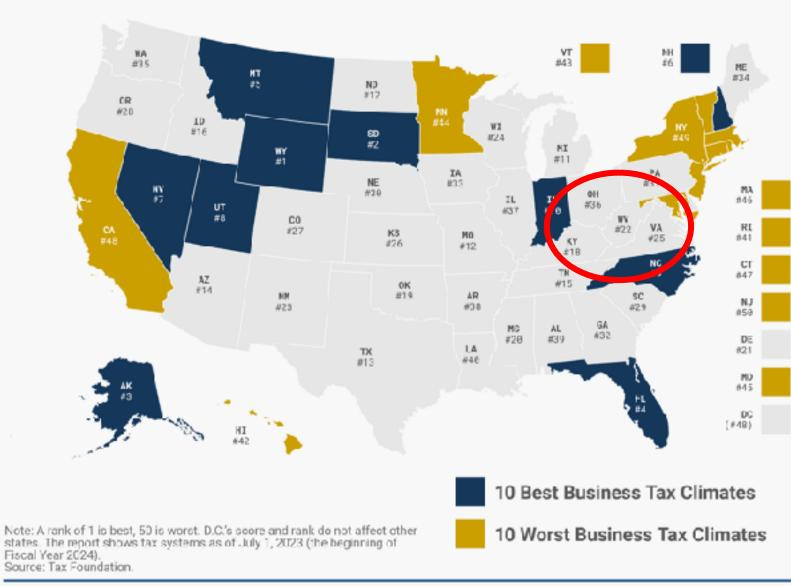






West Virginia #22

2024 State Business Tax Climate Index





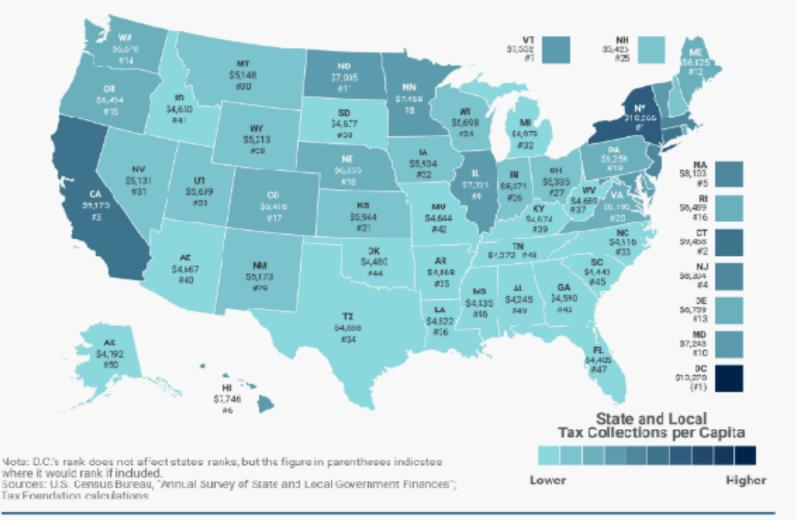


West Virginia ranks 37th in State and Local taxes collected per capita.

(Among the lowest states)

How High are State and Local Tax Collections in Your State?

State and Local Tax Collections Per Capita, Fiscal Year 2021







West Virginia Ranked Compared to All States

| | Job Growth | Wage Growth | GDP Growth |
|-------------|------------|-------------|------------|
| 1 Year | 49 | 22 | 41 |
| 2021 – 2022 | | | |
| | | | |
| 5 Year | 45 | 41 | 45 |
| 2017 – 2022 | | | |
| | - 4 | | |
| 10 Year | 51 | 43 | 48 |
| 2012 - 2022 | | | |
| | | | |

DC is included so that all rankings are of 51 "states"



Source: BLS Jobs & Wages: BLS QCEW annual; GDP: BEA Real GDP Annual 2012 chained dollars

North Carolina

South Carolina

Arizona

Indiana

Georgia

Nevada

Utah

Utah

Tennessee

Washington

Colorado

Nevada

Georgia

Florida

| Latest Best States for Business Rankings | | | | | |
|--|----------------|----------------|--------------|----------------------------|--|
| | Site Selection | CNBC | CEO Magazine | Business Facilities | |
| 1 | Virginia | North Carolina | Texas | Texas | |
| 2 | Georgia | Virginia | Florida | North Carolina | |
| 3 | Texas | Tennessee | Tennessee | Virginia | |

Georgia

Texas

Florida

Michigan

Utah

Minnesota

Washington

North Carolina

Arizona

Ohio

Florida

Indiana

Illinois

California

6

9

10

WV 3rd Party Multifactor General Rankings

- U.S. News (2023) 46th
- CNBC (2023) 46th
- Chief Executive (2023) 37th
- WalletHub- (2023) 48th

(Not in top 25 for Site Selection)



WV 3rd Party Multifactor General Rankings

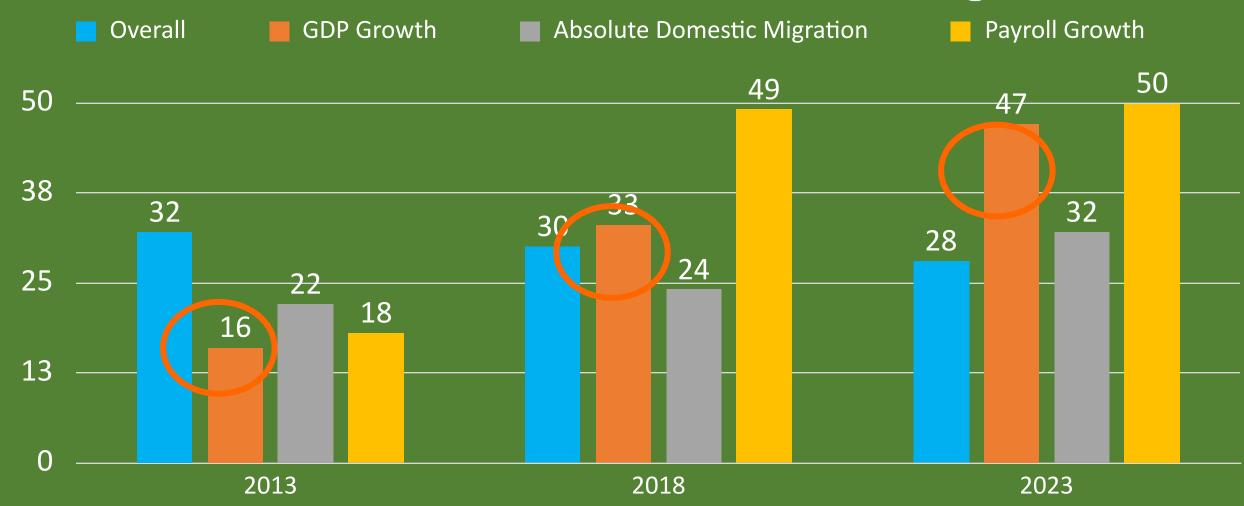
- U.S. News (2023) 46th
- CNBC (2023) 46th
- Chief Executive (2023) 37th
- WalletHub- (2023) 48th

(Not in top 25 for Site Selection)

| Workforce | 50 th |
|----------------------------|-------------------------|
| Infrastructure | 41 st |
| Cost Doing Business | 1 st |
| Economy | 48 th |
| Life-Health-Inclusion | 26 th |
| Tech-Innovation | 47 th |
| Business Friendly | 49th |
| Education | 32 nd |
| Access to Capital | 39 th |
| Cost of Living | 5 th |
| | |
| | |

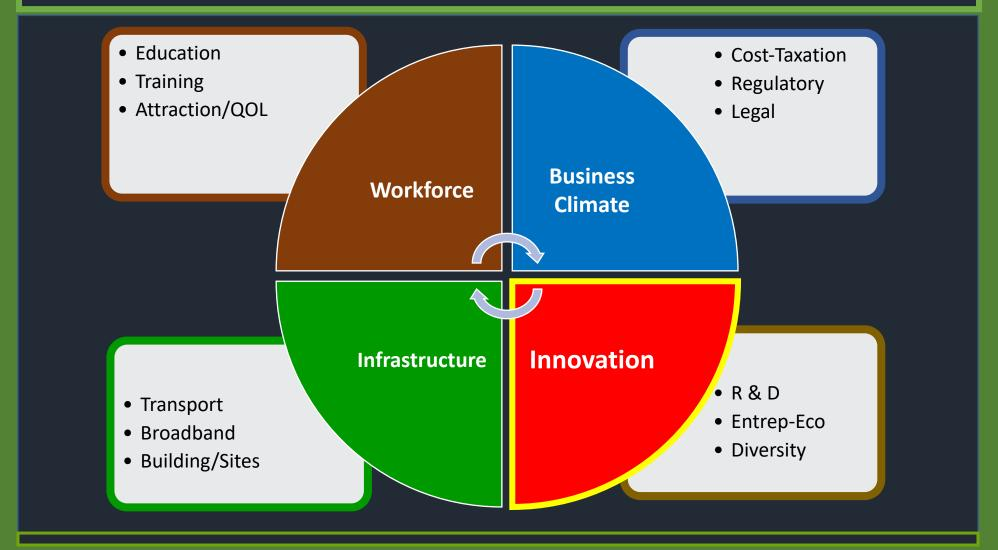


ALEC- Rich States Poor States WV Economic Performance Rankings



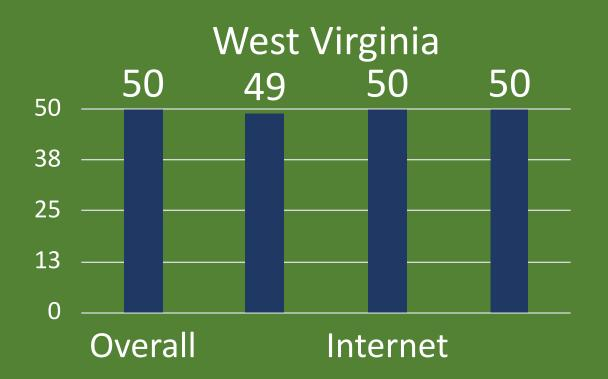


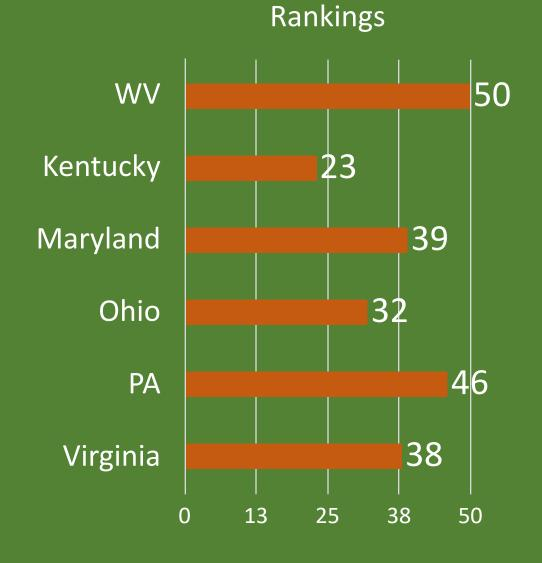
Components of Competitiveness





US News Infrastructure Rankingserall

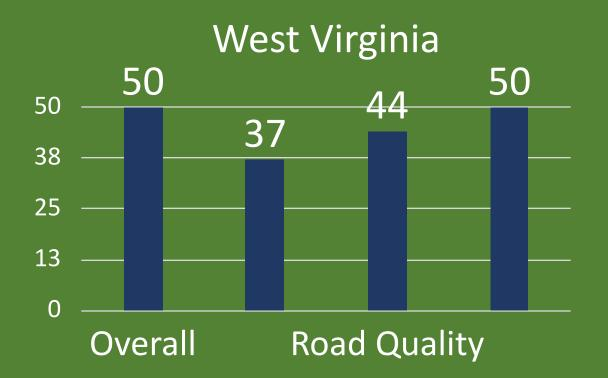


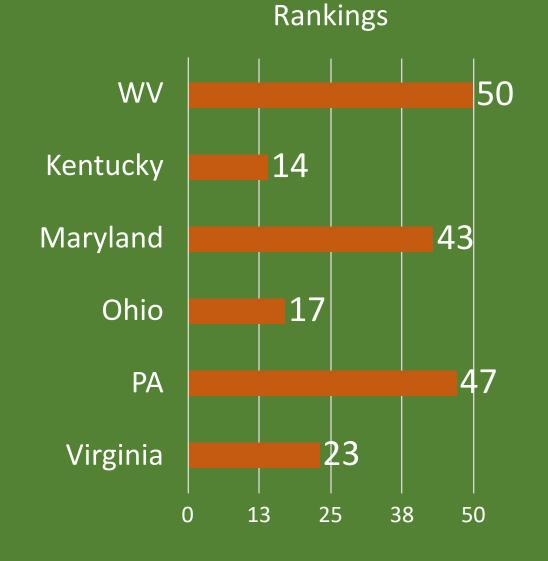




Source: US News 2023

US News Transportation Rankings rall



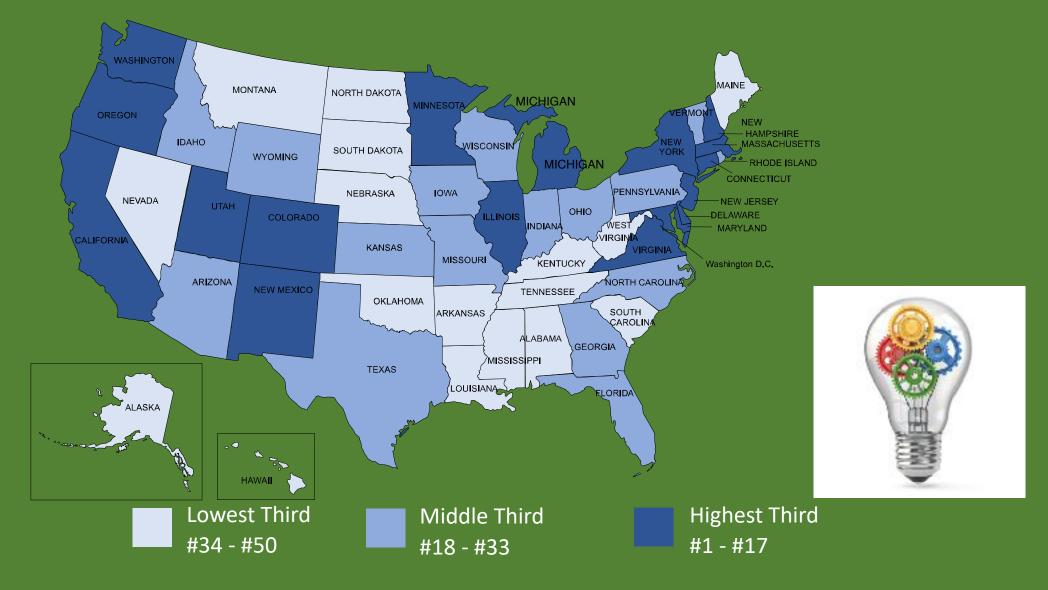




Source: US News 2023

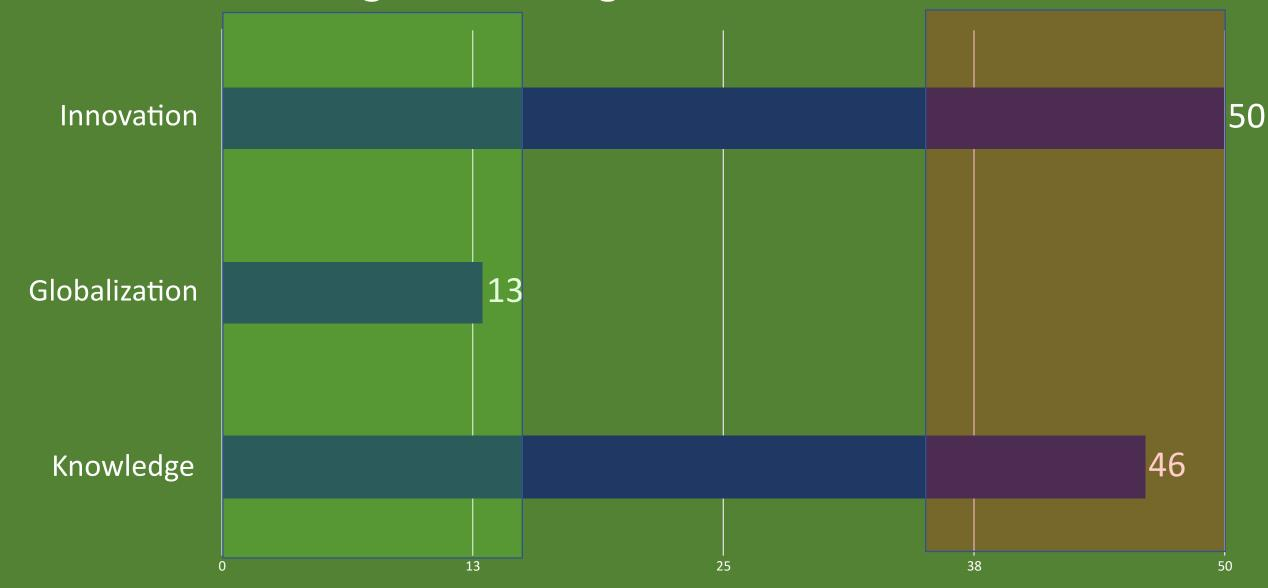
State Rankings for Innovation Scores

WV Ranks 49th



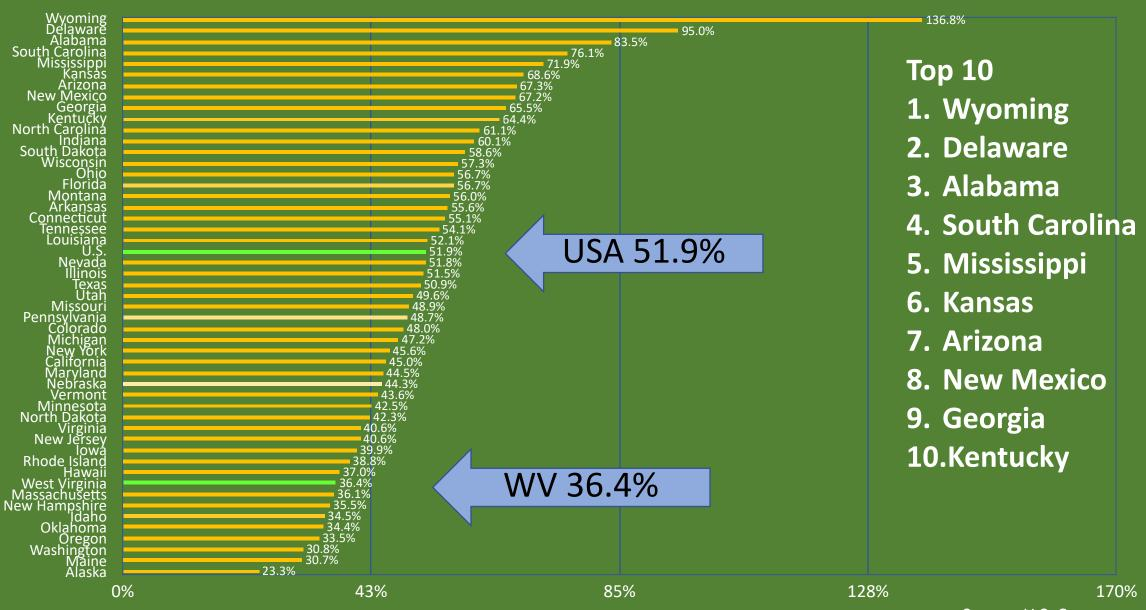


West Virginia Rankings for Innovation Scores





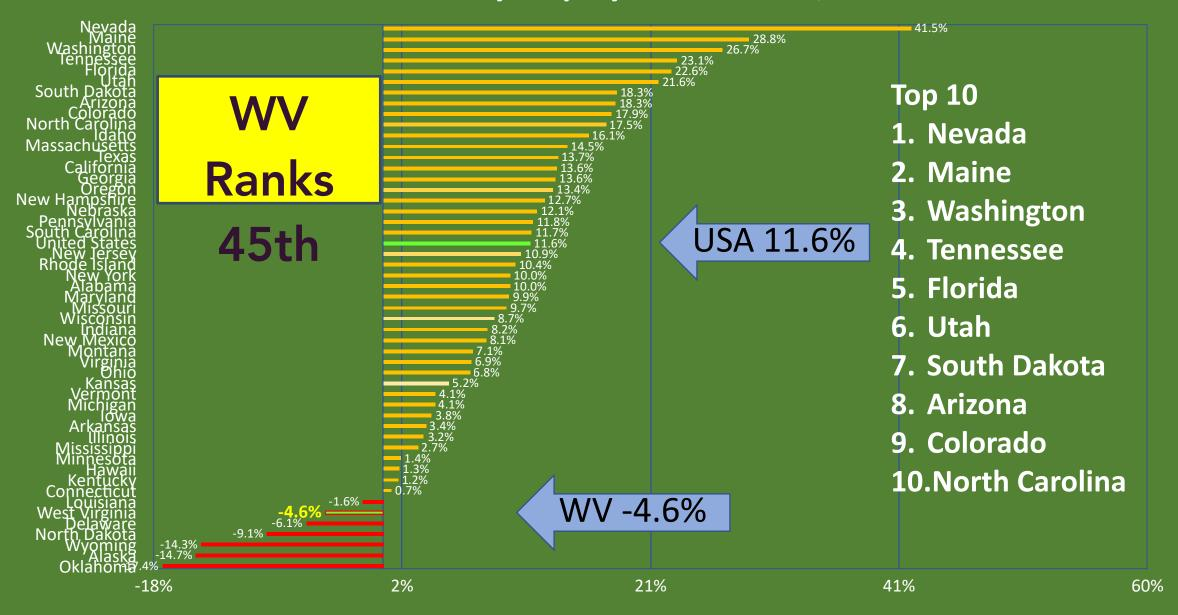
U.S. Business Formations Jan 2020 - Sept 2023





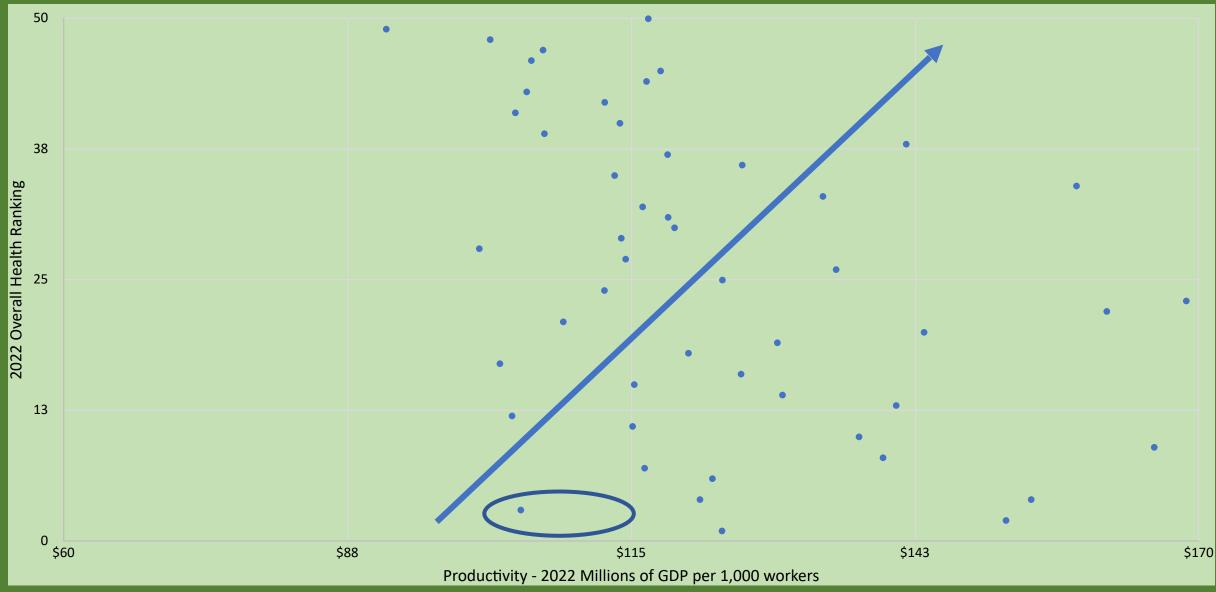
Source: U.S. Census

Tech Industry Employment Growth, 2017-2022



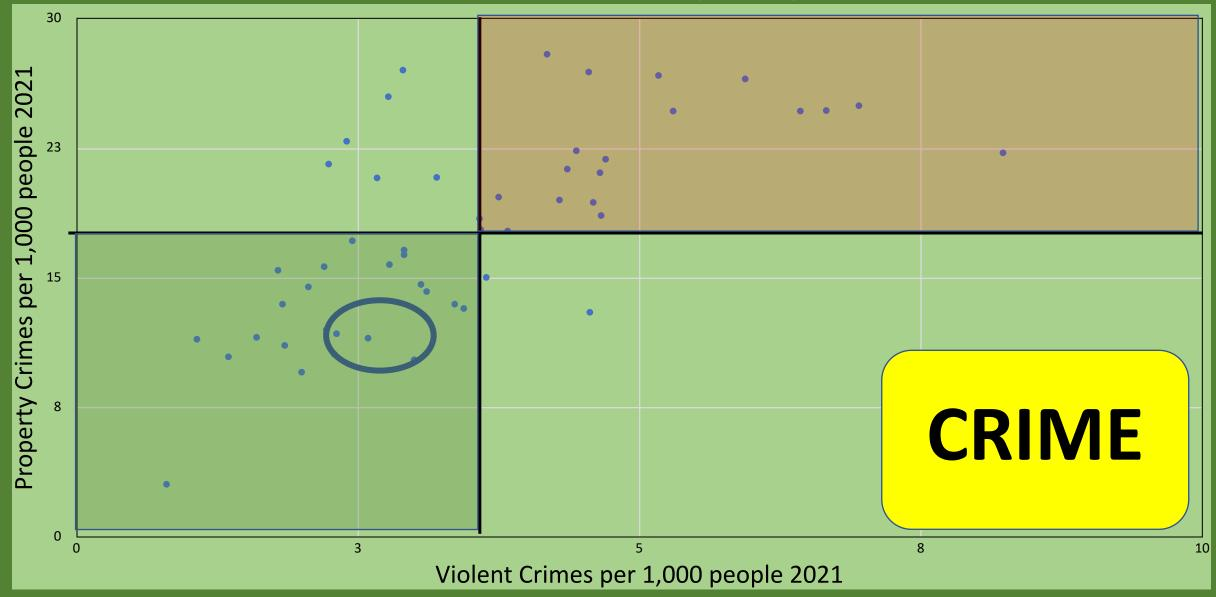


Health Ranking and Productivity





Violent Crime vs Property Crime



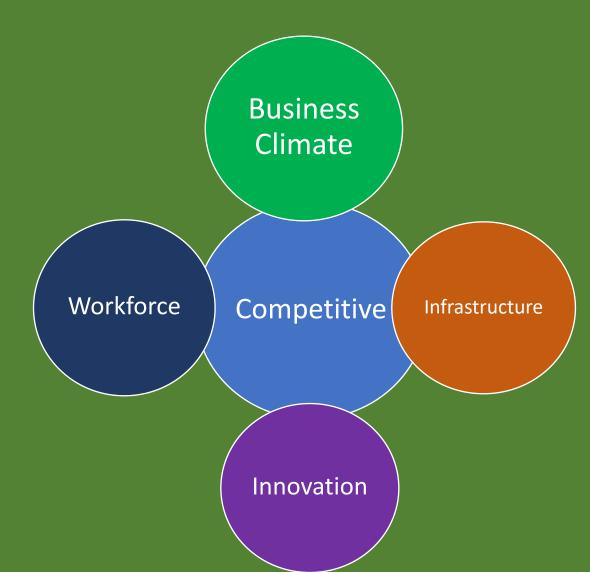


Business Climate: WV needs a consistent, fair, and predictable regulatory and legal environment, with taxes that position the state as a desirable state in which to live and do business.

Workforce: WV needs to ensure that there are enough workers with the education and skills for business to grow.



Infrastructure: WV needs roads, bridges, railroad, waterways, air service, broadband, water and sewer, housing, childcare, and buildings and sites that support and enable the workforce and businesses.



Innovation: WV needs to support new ideas and new and existing companies through commercialization of research, attraction of global investment, the availability of risk capital, high quality entrepreneurial ecosystems, attraction of supply chains, and continuous improvement in labor productivity.

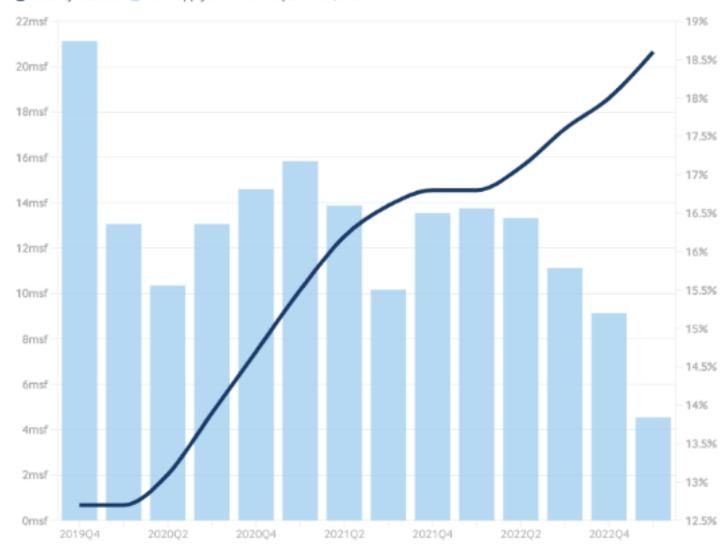


Office imbalance

Source: Cushman & Wakefield

Rising national US office vacancy rates have coincided with falling levels of new supply

■ Vacancy rates (%) ■ New supply (millions of square feet; msf)







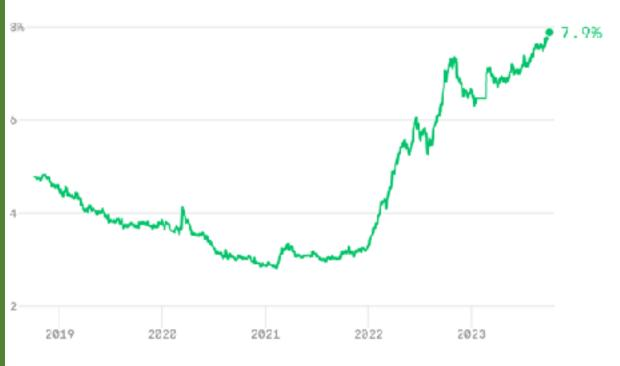






30-year fixed mortgage rate

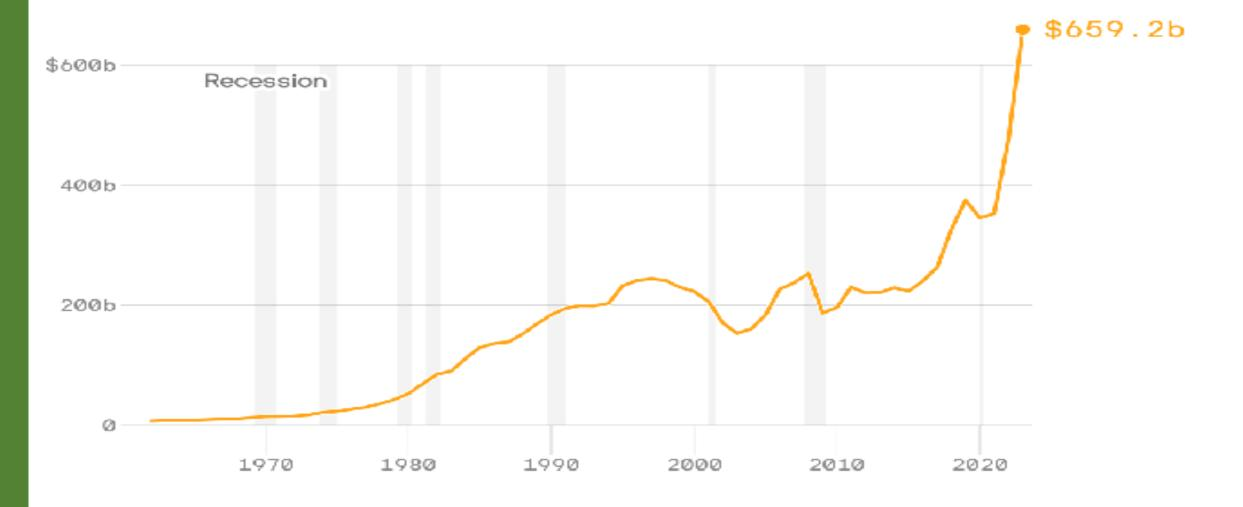
Daily; October 5, 2018 to October 5, 2023



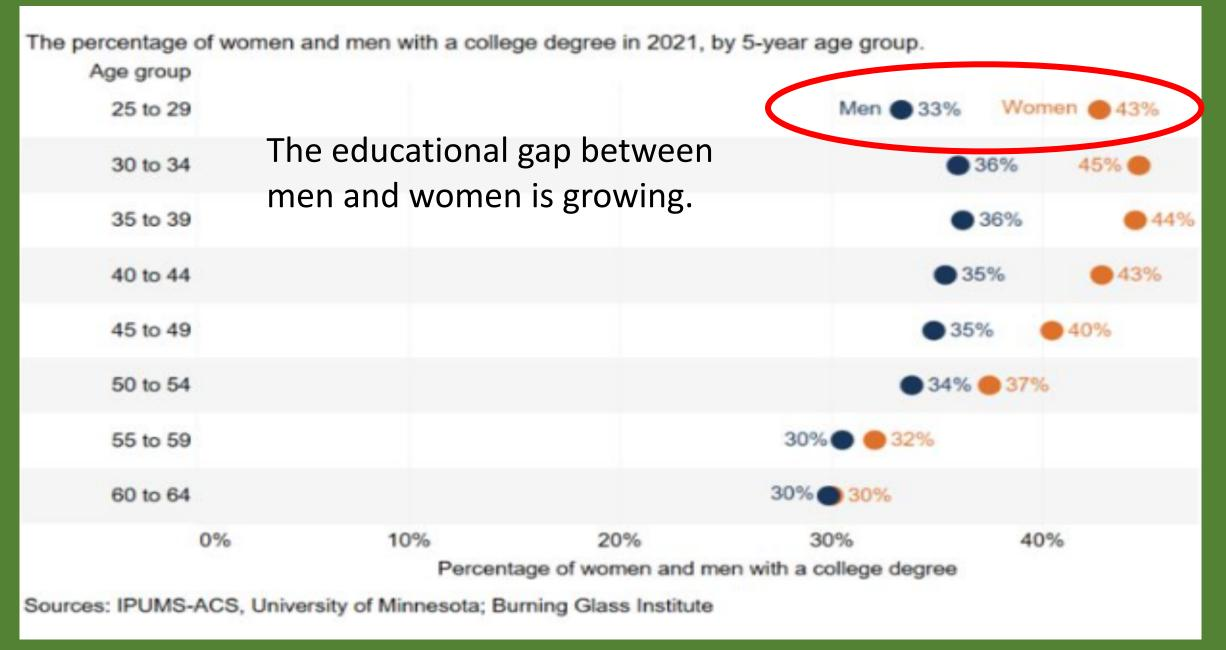


Net interest payments on U.S. federal debt

Fiscal years; 1962-2023



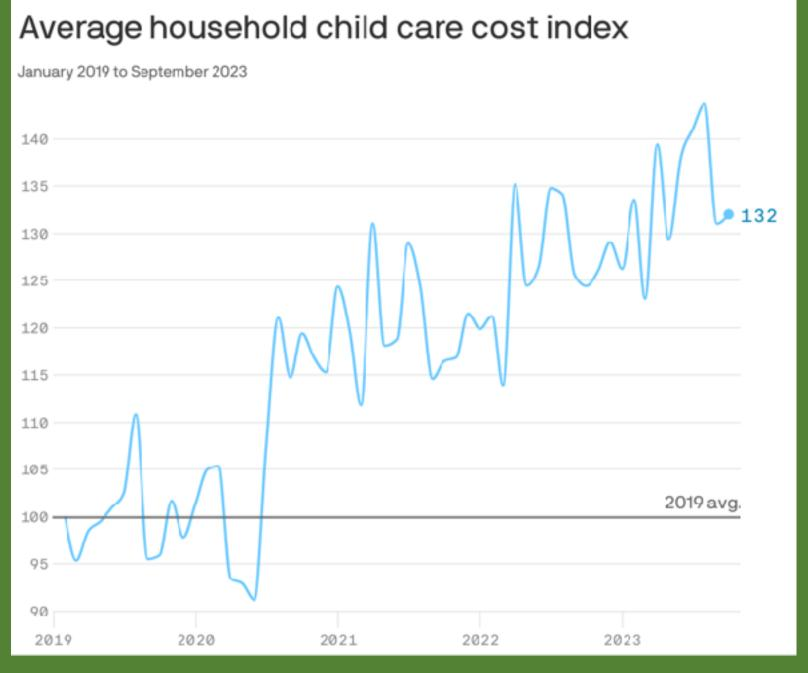







The average child care payment is up 32% from 2019, according to new data from the Bank of America Institute.

The price surge outpaced overall inflation; the Consumer Price Index was up 20% over the same period.





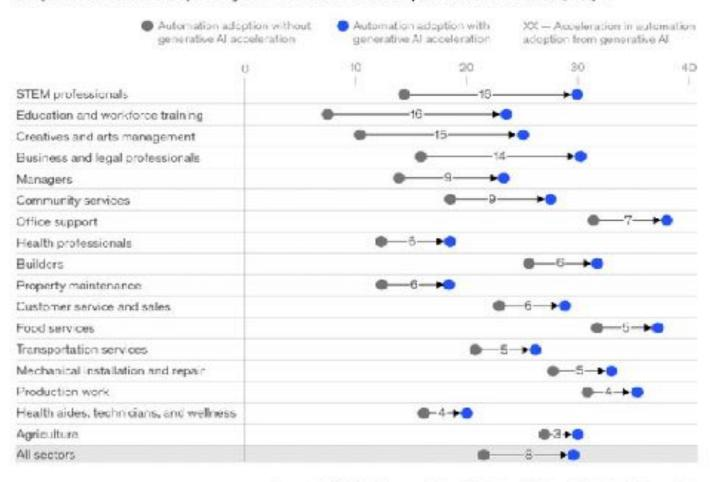
Data: Internal Bank of America data, Bank of America Institute; Chart: Axios Visuals





With generative AI, 30 percent of hours worked today could be automated by 2030

Midpoint automation adoption by 2030 as a share of time spent on work activities, US, %



Source: O*NET; US Bureau of Labor Statistics; McKinsey Global Institute analysis

McKinsey Global Institute



















Rapidly Changing Globalization Geo-Politics & Geo-Economics

Economic Domestic Tribalizing





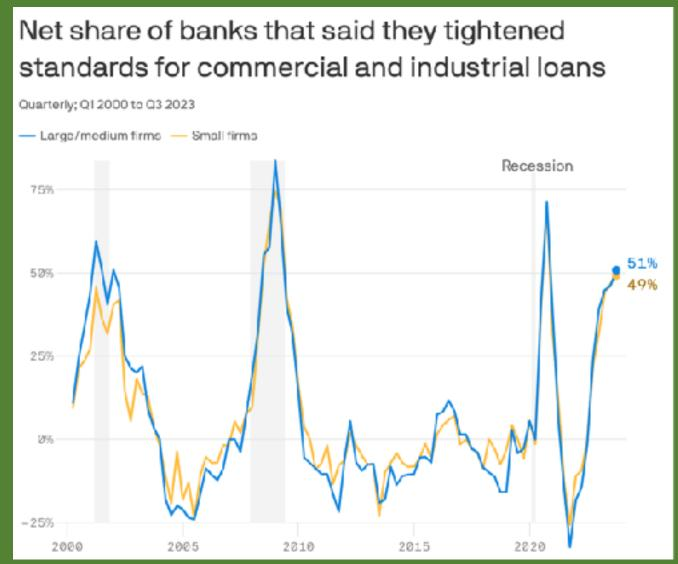
2023 Economic News

- √ GDP growth higher than expected
- ✓ People went back to work (No She-cession)
- √ Real wages growing above inflation
- ✓ Productivity rising
- ✓ No banking crisis
- √ Gas prices moderated
- ✓ Soft landing, so far



I Expect a Slower 2024

- End of excess savings
- Interest rates/ home building
- OPEC
- Bank lending tightening
- Student loans
- Election year





Data: Federal Reserve, FactSet; Note: Large/medium firms are those with annual sales of at least \$50 million; Chart: Axios Visuals





Follow on twitter
@tedabernathy
LinkedIn Ted Abernathy

Serendipity is Not a Strategy



Policy Possibilities: What to watch in 2024 and why it matters

Danielle Waltz, Dinsmore & Shohl, Moderator
Mark A. Behrens, Shook, Hardy & Bacon, LLP
Rachelle Mortimer, US Chamber of Commerce Institute of
Legal Reform

Sean Redmond, US Chamber of Commerce



Recent Reforms in West Virginia

- 0 2015
 - Wage Payment and Collection Act
 - Wrongful and Retaliatory Discharge Claims
 - Reinstating the Open and Obvious Doctrine in Premises Liability
 - Asbestos Bankruptcy Trust Claims Transparency Act and Asbestos and Silica Claims Priorities
 Act
 - Punitive Damages
 - Non-Partisan Election of Judges
 - Comparative Fault
 - Workers' Compensation Disbursements where an Injury is Self-Inflicted or Intentionally Caused by Employer

Recent Reforms in West Virginia, cont.

- 0 2016
 - Workplace Freedom Act (Right to Work)
 - Repeal of Prevailing Wage
- O 2017
 - Disqualification for Unemployment Benefits
 - W. Va. Safer Workplace Act
- 0 2019
 - Third-Party Litigation Funding
- O 2020
 - Prohibiting Misleading Lawsuit Advertising Practices
- 0 2021
 - Admissibility of Nonuse of Seatbelts in Civil Actions
 - Creation of Intermediate Court of Appeals
 - Independent Contractor reform
- 2023
 - Deliberate Intent Non-Economic Damages Cap



Public Nuisance – The Next Super Tort?

- Weaponized by the Plaintiff's Bar
 - Right "wrongs" caused by "societal ills"
 - Opioids
 - Climate Change
 - Environmental Clean Up
 - Car Manufacturers
 - Gun Manufacturers
 - Problems for Industry
 - Nuclear Verdicts and Large Settlements
 - Insurance Coverage?
 - What Can be Done?



Medical Monitoring

- What is it and When is it Recoverable?
- West Virginia Law on Medical Monitoring
 - Justice McGraw's decision in Bower v. Westinghouse Elec. Corp.
 - No present physical injury required
- Present Physical Injury Principle of Tort Law?
- Risks for Business
 - Mass Exposure Cases
 - Bankruptcy
- What Reforms Can be Enacted?

The Collateral Source Rule & Phantom Damages

- West Virginia's Collateral Source Rule
 - Kenney v. Liston
 - Precludes the offsetting of payments made by health and accident insurance companies against damages claimed by a plaintiff
 - Rational
 - Plaintiff's benefit of the bargain with his insurance company
 - Prevent defendants from benefiting from their wrongful conduct
- Phantom Damages
 - What are they?
 - Compatible with traditional understanding of compensatory damages?
- Reforms that Can be Enacted

Preemption

- What is it?
- State Government v. Local Government
 - Minimum Wage
 - Paid Sick Leave
 - Plastic Bag Bans
 - Local Bans on Fracking
- Why it Matters
- What Can be Done

Employment Reforms

- Recent Reform Attempts in West Virginia
 - Indexing of Unemployment Benefits
 - Weekly "Work Search Activities" Requirement
 - Occupational Licensing
- Why it Matters?
- What Can be Done?

Questions?

Coffee Break



Got Milk? The making of Mountaintop Beverage

Jeff Sokal, Mountaintop Beverage Joe Hatton, West Virginia Department of Agriculture Rachel Coffman, Coffman Collaborative, Moderator









The Al Evolution Michael O'Brien, BSA Thorsten Wuest, WV University



2023 Encova Safety Award



WVMA-Encova Safety Award

WEST VIRGINIA MANUFACTURERS ASSOCIATION

Winter Meeting 2023

























Networking Lunch Sponsored by the Marshall Advanced Manufacturing Center



Cost of Care: An Inside Look Jim Kaufman, WV Hospital Association Melanie Dempsey, WV Hospital Association





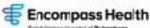


WVUMedicine





CAMCEN CLARK MEDICAL CENTER



















W Valley Health

Hampehire Memorial Hospital











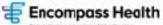




































NETWORK





WVU HOSPITALS









Stonewall Jackson

memorial Hospital

Vandalia Health



NERAL HOSPITAL







Hospital Member of MOUNTAINSHALTH ALTHOUGH















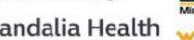














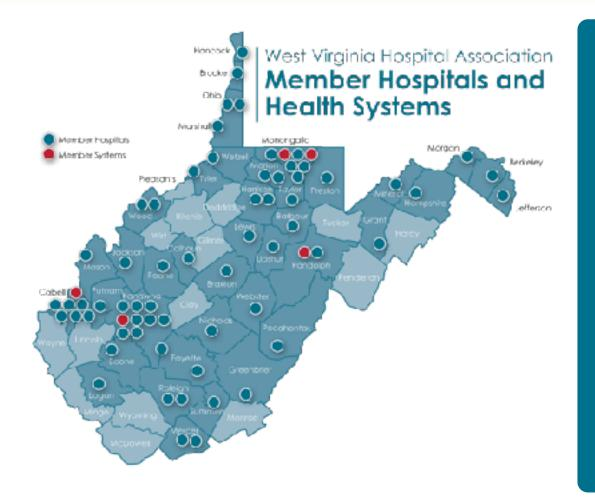








West Virginia Hospitals





65

Member Hospitals

25

Prospective Payment Systems Hospitals

21

Critical Access Hospital

19

Specialty facilities

WV Hospitals
Directly Employ Nearly
49,000

West Virginians

\$3.5 Billion

In Direct Wages and Benefits

Indirectly Support Another 42,000

West Virginia Jobs






Focus on the Hospitals' Mission



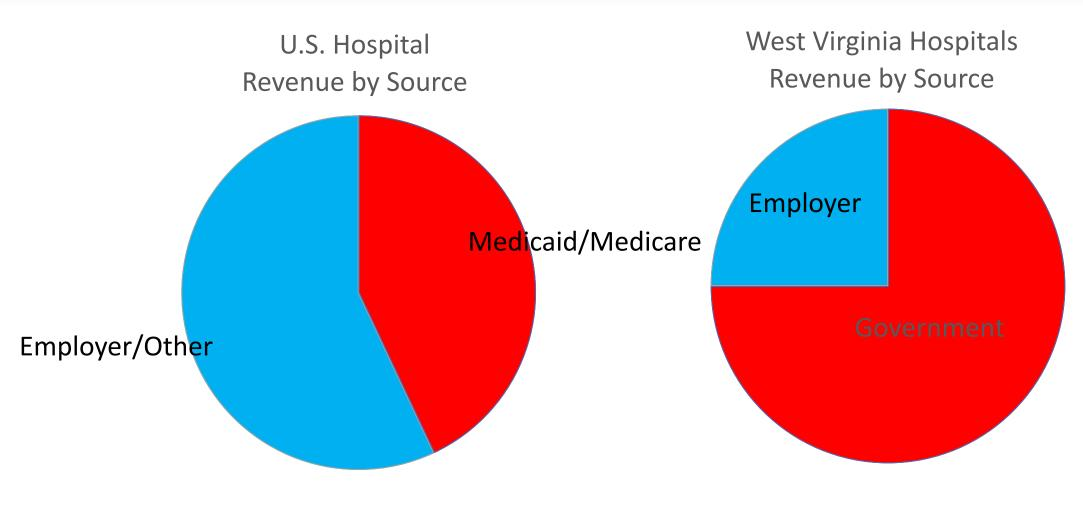
Behind every number, is a patient







Challenge: Hospital Fiscal Challenges



Source:

@WVHospitals [2] [6]

wvha.org

National Health Care Expenditures, 2020 Centers for Medicare and Medicaid Services

Source:

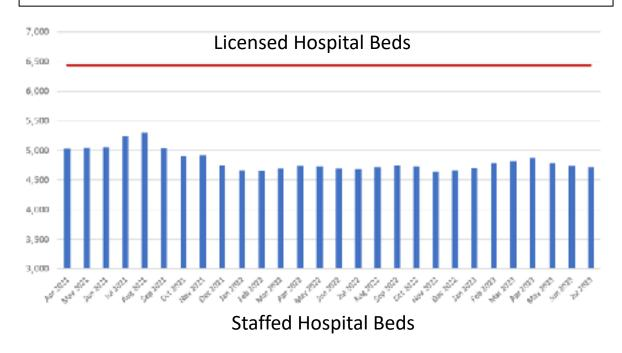
Medicare Cost Report



Challenges & Opportunities: Staffing and Declining Capacity

- West Virginia is currently licensed for 6,441 acute care hospital beds under Certificate of Need (CON)
- Staffing challenges have limited ability to operate all approved beds
- In August 2020, West Virginia hospitals staffed approximately 5,600 beds
- In March 2023, West Virginia hospitals staffed an average of 4,800 beds, a 14% decline in staffed beds from August 2020

Staffing Challenges: Fewer Staffed Hospital Beds in West Virginia








Core Challenges: National Staffing Shortages

U.S. Bureau of Labor Statistics 194,500 average annual openings for registered nurses between 2020-2030 with employment projected to grow 9%





By 2034, estimated shortage of more than 100,000 physicians according to Association of American Medical Colleges

Entire West Virginia hospital employment base nearly 49,000





Challenges & Opportunities: Offering Competitive Salaries

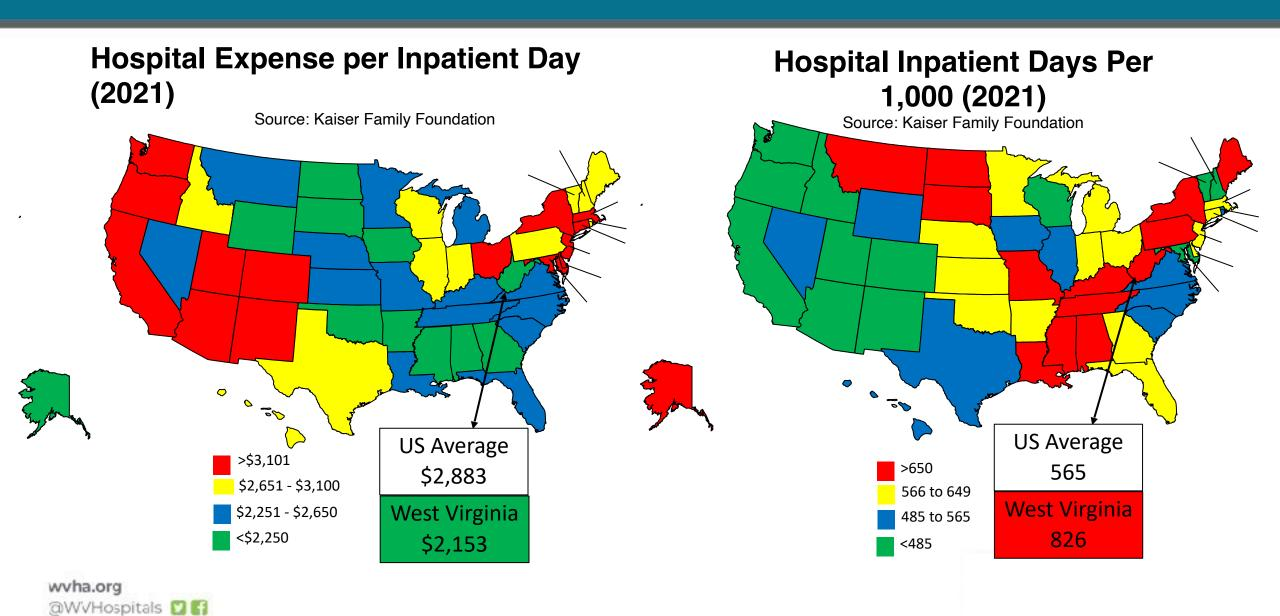
| | West Virginia | Virginia | Kentucky | Ohio | Penn. | Maryland | United States |
|------------------------|------------------|----------------------|---------------------|---------------------|---------------------|----------------------|------------------------------------|
| Nursing Assistants | \$31,320 | \$32,620 (-1300) | \$32,280 (-960) | \$34,990 (-3670) | \$36,340 (-5020) | \$36,290 (-4970) | \$35,760 (-4440) |
| Lic. Practical Nurses | \$44,410 | \$51,150 (-6740) | \$49,210 (-4800) | \$50,590 (-6180) | \$54,370 (-9960) | \$69,890 (-25480) | \$54,620 (-10210) |
| Registered Nurses | \$74,160 | \$79,700 (-5550) | \$75,800 (-1640) | \$76,810 (-2650) | \$78,740 (-4580) | \$83,850 (-9690) | \$81,220 (-7060) |
| Radiological Tech. | \$60,300 | \$66,570 (-6270) | \$61,050 (-750) | \$63,860 (-3560) | \$62,400 (-2100) | \$74,880 (-14580) | \$65,140 (-4840) |
| Medical Lab Tech. | \$56,480 | \$55,180 (+1300) | \$50,080 (+6400) | \$57,380 (-900) | \$56,630 (-150) | \$51,920 (+4560) | \$57,380 (-900) |
| Respiratory Therapists | \$60,320 | \$65,790 (-5740) | \$61,010 (-690) | \$65,760 (-5440) | \$65,860 (-5540) | \$78,140 (-17820) | \$70,540 (-10220) |
| Surgical Tech. | \$46,850 | \$58,420 (-11570) | \$49,360 (-2510) | \$51,650 (-4800) | \$50,020 (-3170) | \$60,110 (-13260) | \$55,960 (- <mark>9110</mark>) |

Source: Bureau of Labor Statistics

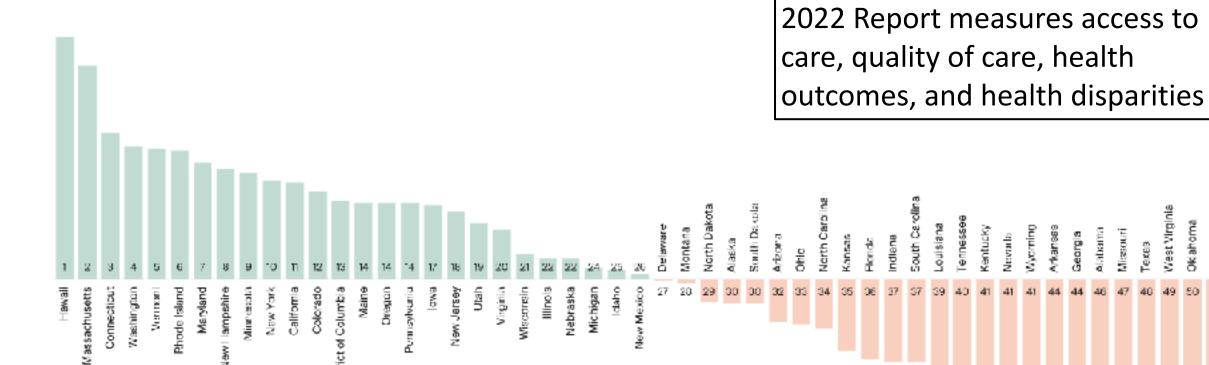




West Virginia Hospitals: Low Cost, but Sick Population



Challenges: Population Health







Challenge: Public Health

Vaccination rates are decreasing worldwide

- Global childhood immunization rates dropped from 86% in 2019 to 81% in 2021
- U.S. kindergartners experienced a drop in receiving required immunizations to 94%
- States are weakening their immunization policies, leading to outbreaks in previously eradicated diseases
- Increasing health care cost that were preventable

Infectious Disease in Public Health

Measles Outbreak Racked Up Dozens of Cases in Central Ohio

Outbreak in late 2022 affected almost exclusively unvaccinated children

by Michala Sullivan, Contributing Writar, MedPaga Today ... August 3, 2023



Columbus, Ohio Measles Outbreak: \$1.3 million in hospital costs





West Virginia Hospitals: Partners in Care

| Community Benefit | Impact | | |
|--------------------------------|----------------|--|--|
| Provider Taxes | \$214 million | | |
| Medicare & Medicaid Shortfalls | \$523 million | | |
| Community Programs & Education | \$102 million | | |
| Uncompensated Care | \$177 million | | |
| Total | \$1.02 billion | | |

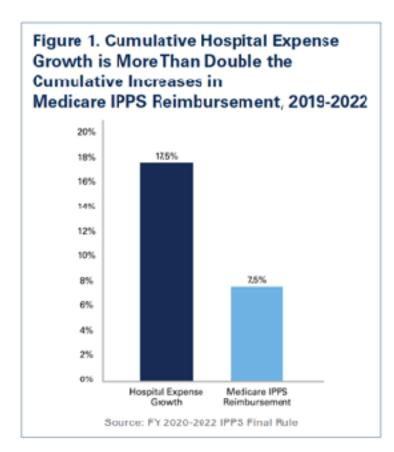






Core Challenges: West Virginia Health Care Costs

- Hospitals across the country and in West Virginia continue to face unprecedented financial challenges due to skyrocketing expenses
- American Hospital Association report notes overall hospital expenses per patient between 2019 and 2022 rose:
 - 20% overall
 - 21% for medical supply
 - 19% for labor
 - 37% for drugs
- During this time, Medicare reimbursement for inpatient care did not keep up with cost, further widening the gap between payment and cost
- Half of hospitals nationally ended 2022 operating at a financial loss, and others with razor-thin margins
- Today, the average West Virginia hospital has negative operating margins and is facing even larger financial challenges







Challenge: Hospital Fiscal Challenges

Healthcare is Expensive...Where does all of that money go?







West Virginia Hospitals: Partners in Care

Prescription for Your Health

- starts with your Primary Care Provider (PCP)
- provides medical oversight and personal plan of care
- goals for improved health factors
- health coaches and fitness trainers to support your plan
- Health education includes:
 - fitness program
 - Basic Nutrition
 - Healthy Cooking
 - Diabetes Management
 - Tobacco Cessation











Vandalia Health Network

Is a Clinically Integrated Network (CIN) that is physician-led and patient centered committed improving the quality of health care, enhancing the patient experience, and reducing healthcare cost.

Key Initiatives:

- ✓ Identify and address social drivers of health (SDOH)
 - Screen for SDOH needs and engage community-based organizations
- ✓ Improve access to specialty services and preventative screenings
- ✓ Develop patient specific prevention plans
 - Promote and implement annual wellness visits
- ✓ Drive PCP care management model
 - **Chronic Care Management**
 - **Transitional Care Management**
- ✓ Decrease re-admissions and promote safe care transitions
 - Collaborate with Post Acute and community partners
- ✓ Develop and grow payer partnerships
- ✓ Design and expand targeted programing and point of care screening opportunities
 - Farmacy
 - Diabetic Retinal Eye Cameras at point of care



WVU Medicine: Areas of Focus

Redesigning Care Through:

- Disease Management Coordination
- Improving Access
- Prevention and Wellness Strategies
- Ensuring and Improving Quality
- Predictive Data Analytics



With the Goal of:

- Improved Patient Self-Management
- Improved Patient
 Outcomes and Quality of
 Life
- Easier Access to Care
- Reduced ED, UC and Hospital Utilization (reduced cost)
- Home, Healthy, Happy

Chronic Care Management

Rising Risk

Transitions of Care

Predictive Scores for Outreach Behavioral Health Integration Social
Determinants
of Health

Diabetes Management Patient Assistant Program Emergent Medical Transportatio


What Happens When a Hospital Closes?

Effects of rural hospital closure

- Medicare spending goes down, driven by a decrease in hospital admissions
- mortality rates go up for patients with time-sensitive health conditions, like a heart attack or a stroke
- West Virginia has had 5 hospital closures since 2005, while 14 have been forced to reduce services,
- According Centers for Healthcare Quality and Payment Reform, 10 West Virginia hospitals are at the risk of closing



RURAL HOSPITALS AT RISK OF CLOSING



Hospital CFO Report

65 hospitals closing departments or ending services

Andrew Cass October 24, 2023







West Virginia's Role in the Future of Energy Derrick Williamson, WVEUG/Moderator Chris Hall, Orion Strategies Chris Hamilton, WVCA Evan Vaughan, MREC



Break



What's Happening with West Virginia's Workforce

Jeff Green, Workforce WV
Andy Malinoski, WVDO
Pat Winkelman, Proctor and Gamble, Moderator





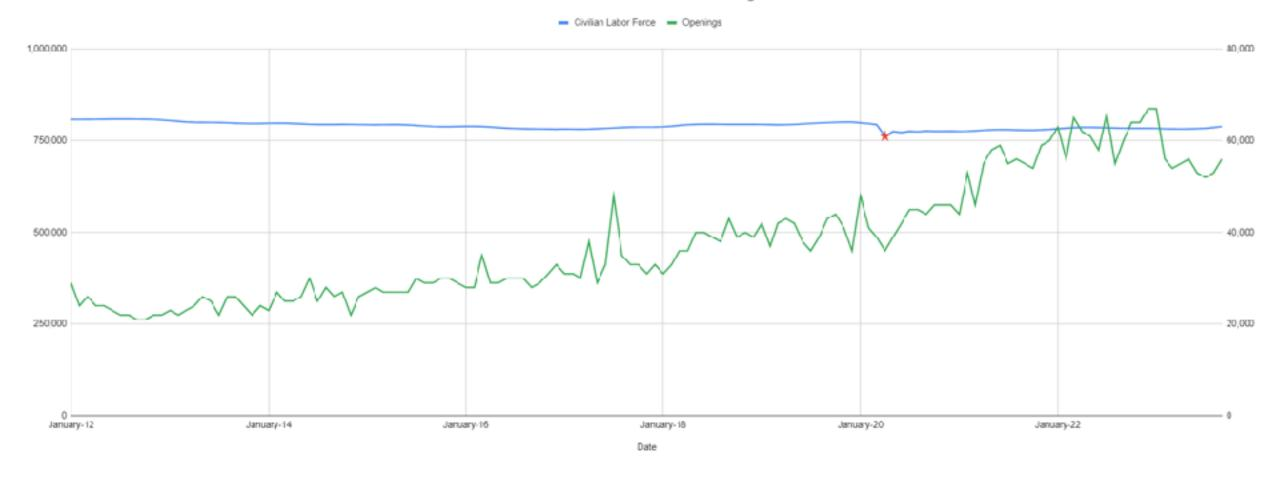


WV Labor Force Dynamics

THE POST-PANDEMIC ECONOMY

Labor Supply vs Job Postings 2012-2023

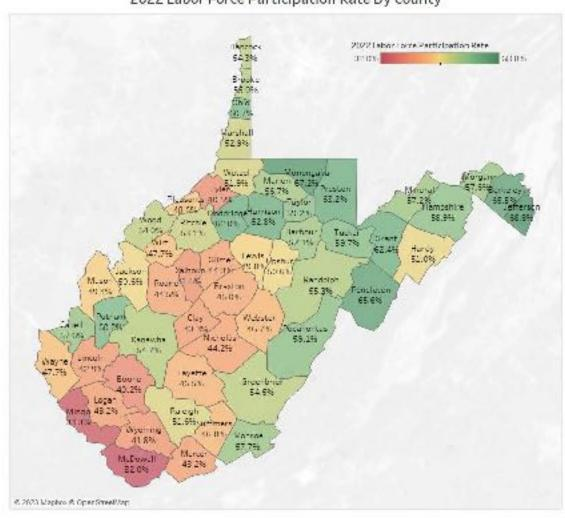




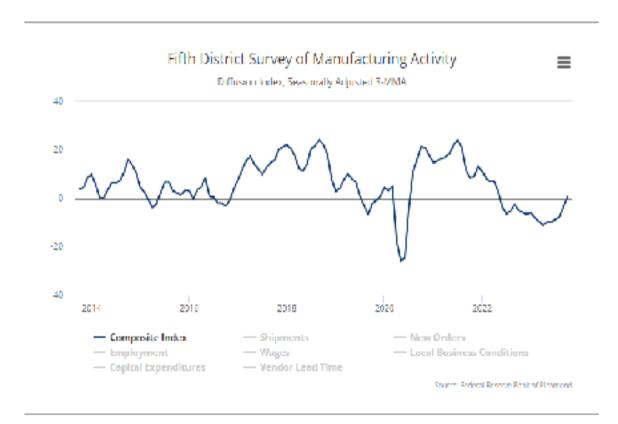


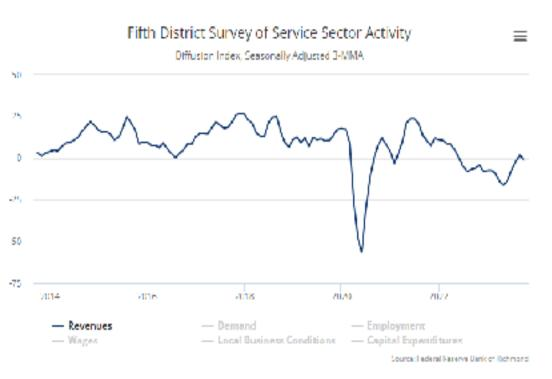
WV County LFPRs - 2022





Manufacturing and Service Sector Activity (Oct 2013 - Oct 2023)





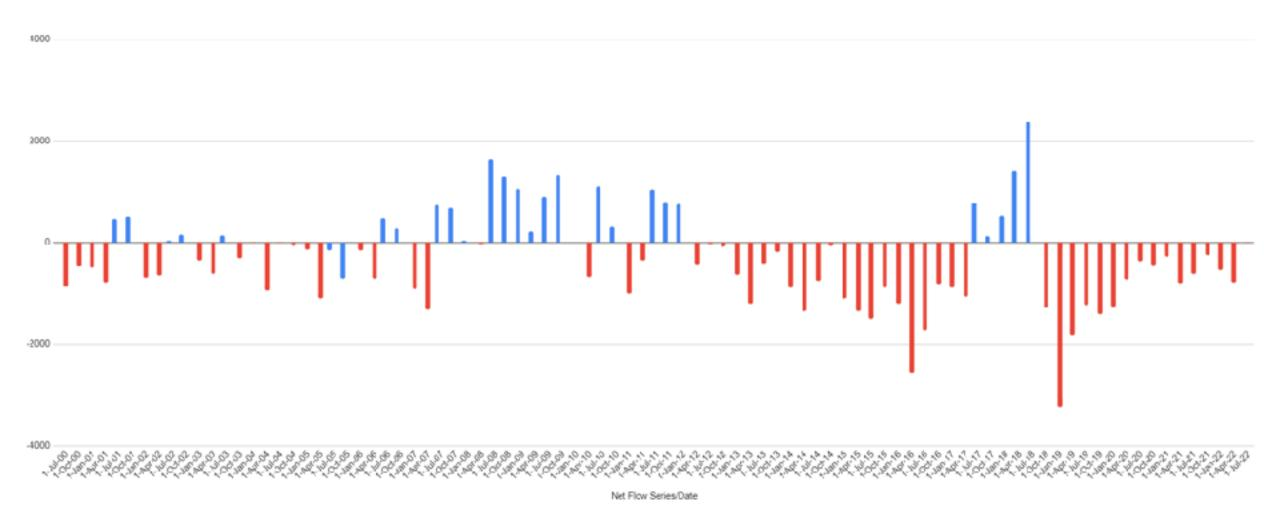


Reasons for not working: WV vs US (Dec 1/26/22-2/7/22)

| Salast sharastaristics | Total US | Total M/V | D | D | D:((|
|---|-------------|-----------|------------|------------|------------|
| Select characteristics | 10(a) 05 | Total WV | Percent US | Percent WV | Difference |
| Total | 102,261,969 | 595,529 | | | |
| Reason for not working | | | | | |
| I did not want to be employed at this time | 4,941,929 | 13,677 | 4.83% | 2.30% | -2.54% |
| I was caring for someone or sick myself with coronavirus symptoms | 7,772,708 | 41,078 | 7.60% | 6.90% | -0.70% |
| I was caring for children not in school or daycare | 5,049,124 | 41,180 | 4.94% | 6.91% | 1.98% |
| I was caring for an elderly person | 1,403,102 | 20,466 | 1.37% | 3.44% | 2.06% |
| I was concerned about getting or spreading the coronavirus | 3,016,462 | 8,441 | 2.95% | 1.42% | -1.53% |
| I was sick (not coronavirus related) or disabled | 6,792,498 | 74,408 | 6.64% | 12.49% | 5.85% |
| I am retired | 42,522,245 | 256,908 | 41.58% | 43.14% | 1.56% |
| I was laid off or furloughed due to coronavirus pandemic | 3,072,846 | 11,449 | 3.00% | 1.92% | -1.08% |
| My employer closed temporarily due to the coronavirus pandemic | 1,365,354 | 3,030 | 1.34% | 0.51% | -0.83% |
| My employer went out of business due to the coronavirus pandemic | 1,205,653 | 1,762 | 1.18% | 0.30% | -0.88% |
| I did not have transportation to work | 1,153,780 | 576 | 1.13% | 0.10% | -1.03% |
| Other reason | 18,205,194 | 96,838 | 17.80% | 16.26% | -1.54% |
| Did not report reason | 5,761,073 | 25,716 | 5.63% | 4.32% | -1.32% |



WV Net Job Flows (2000-2022)





Working Outside State of Residence (2021)

WV

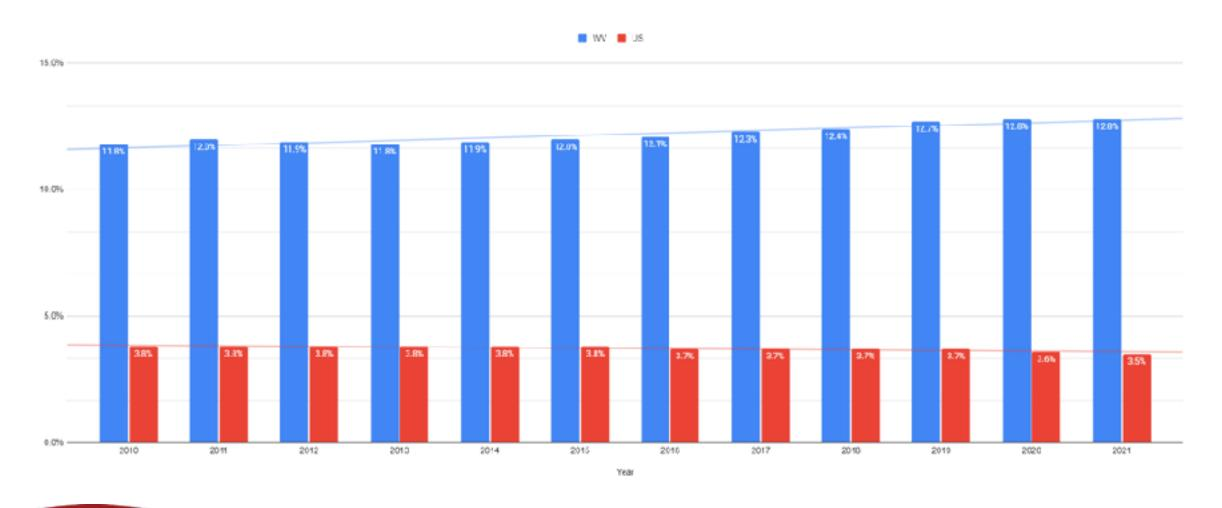
12.8 %

US

3.5 %

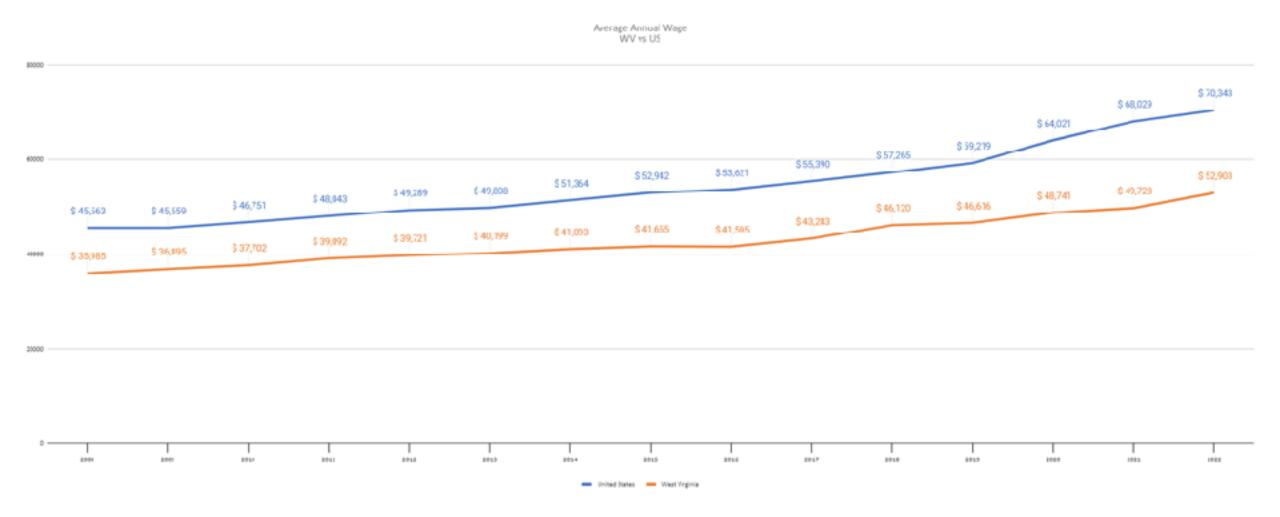


Working Outside State of Residence (2010-2021)





Average Annual Wage Comparison





Wage Gap – US vs WV

Average Annual Earnings Gap (US vs WV)



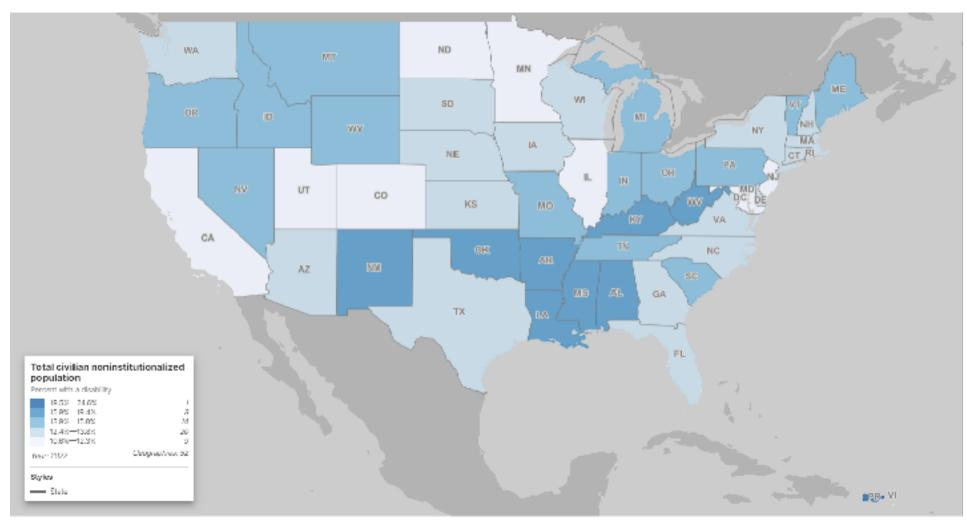


States with the lowest Cost of Living (Q3 2023)

| Rank | State | Index | Grocery | Housing | Utilities | Transportation |
|------|---------------|-------|---------|---------|-----------|----------------|
| 1 | West Virginia | 85.2 | 98.0 | 62.3 | 96.0 | 91.6 |
| 2 | Mississippi | 86.7 | 96.8 | 72.6 | 87.0 | 85.3 |
| 3 | Oklahoma | 86.8 | 94.2 | 71.1 | 94.5 | 94.1 |
| 4 | Kansas | 87.4 | 96.5 | 38.2 | 104.9 | 89.6 |
| 5 | Alabama | 88.2 | 95.8 | 70.5 | 101.8 | 89.1 |
| 6 | Missouri | 88.3 | 95.2 | 76.4 | 101.5 | 88.8 |
| 7 | Arkansas | 88.5 | 94.8 | 73.4 | 91.5 | 89.9 |
| 8 | lowa | 89.9 | 96.3 | 72.6 | 95.7 | 98.8 |
| 9 | Tennessee | 90.4 | 96.8 | 82.2 | 93.0 | 87.1 |
| 10 | Louisiana | 90.7 | 94.2 | 80.5 | 83.0 | 94.4 |



Disability Status: 2022



| State | Rate |
|---------------|------|
| Puerto Rico | 24.6 |
| West Virginia | 19.4 |
| Mississippi | 18.4 |
| Kentucky | 18.1 |
| Arkansas | 18.1 |



19%

Of West Virginia citizens with a disability are employed



Thank You

Jeff Green

Jeffrey.A.Green@wv.gov



WEST VIRGINIA

DEPARTMENT of COMMERCE



Andy Malinoski

Director, Communications and Marketing
West Virginia Department of Commerce
(304) 553-9305 | Andy.E.Malinoski@WV.gov

Reality We Face ...

- 1. Media Fragmentation
- 2. Marketing Channel Effectiveness
- 3. Migration to Mobile
- 4. Migration to Social













Dice











































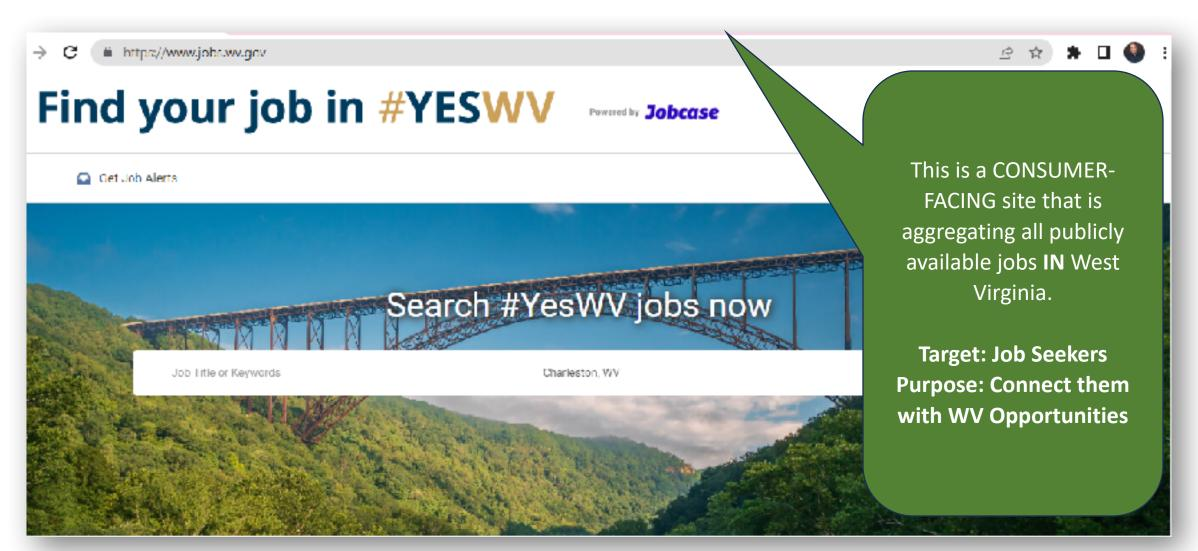


"AND" Strategies Aggregator Market Quality of Life Unique approaches Tell the story of #AlmostHeaven #YesWV Build Reach Frequency and Trust

Get the jobs Get the data Amplify jobs

Tell the story of #AlmostHeaven #YesWV Build Reach Frequency and Trust

www.jobs.wv.gov



This is a second CONSUMER-FACING site that is aggregating CONTENT and available jobs **about** West Virginia.

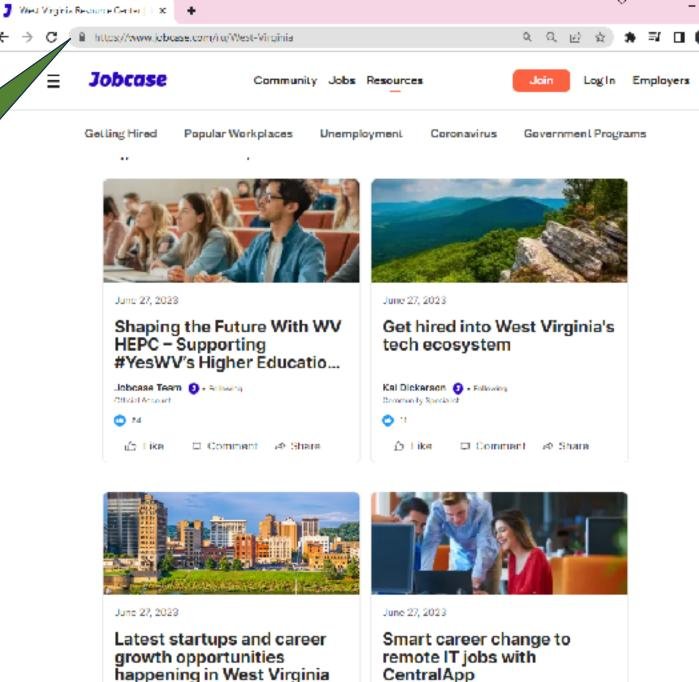
Target: Job Seekers

Purpose: Connect them with WV

Opportunities

Content

Jobcase.com/wv



Yiming Shuang 10 - follow

Community Specialist

Yiming Shuang 👩 - Polese

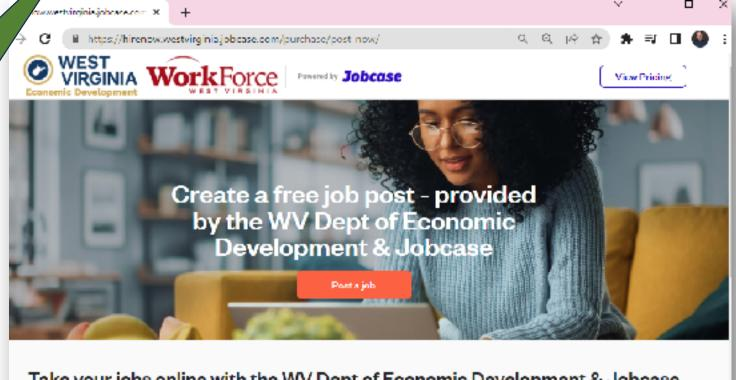
Community Specialist

This is an EMPLYOYER-FACING site that provides FREE listings in the Job Aggregator Space for West Virginia employers.

Target: WV Businesses Purpose: Place WV Jobs in the right format to be marketed and found on Jobcase and the Aggregator Market

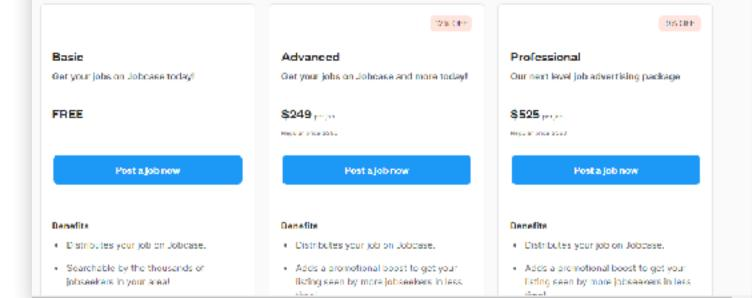
Capture

Jobcase.com/wv/post



Take your jobs online with the WV Dept of Economic Development & Jobcase

Choose an option & get a package discount.



WorkForce WV Virtual and In-Person Job Fairs



About U

Employer

Inchidus

nglowment Trends

Home / Individuals / Job Fairs

Job Fairs

A WorkForce Job Feir gives you the opportunity to meet with employers in person and apply for a new job.

Please check feet to find a plot fair in your sees or contact your nessed WorkForce West Augmst Local Office for histories of plot fairs in your sees.

VIRTUAL JOB FAIRS

Arc you a West Virginia job seeker looking to change or advance your career?

Through the Virtual Statewide Job Fairs, you can chart with multiple organizations that are hiring all across West Virginial.

As an attended, you can apply, live chart, video chart and interview virtually with employers participating in the event. Job seekers are encouraged to dress professionally and have a calm, childrenies background, ascemployers may request to engage in a video interview.

Not sure how it works? The <u>Virtual Statewide Job Fair nortal</u> features a Job Secker Training video, a list of participating employers, and channels for attendees to regular and log in Fournoise information about Workfauce Wed Virginia and the Statewide Virtual Job Rains, contact workfare-convirtual job aircompany, gos.

Arc you a West Virginia employer with open positions?

Join public, private and nonprofit organizations deress the state to estate with qualified jobseckers from all deress the state! Whether you have one open position, or 100, register today to meet – and even internew – your next employee!

Upon <u>againstation</u>, employers will erecte a "Virtual Boeth" to connect with job scakers. After completion, this booth will be available during subsequent job fairs.



Huntington, WV

Date: 04/25/7078

I FARM MARE

AMERICAN CONSOLIDATED NATURAL RESOURCES, INC.

Triadelphia, WV

Date: 04/29/2023

LEARN MORE

STATEWIDE VIRTUAL JOB FAIR

Statewide

Date 16/03/7078

TEARN MORE



Andy Malinoski

Director, Communications and Marketing
West Virginia Department of Commerce
(304) 553-9305 | Andy.E.Malinoski@WV.gov

Upskilling the Talent Pipeline

Carol Howerton, Marshall Advanced Manufacturing Center Staci Miller, West Virginia University Industrial Extension David Goldberg, SeeMore Impact Mychal Schulz, Babst Calland, Moderator







Apprenticeship works!

National Advanced Manufacturing Apprenticeship Partnership





ADVANCED
MANUFACTURING
CENTER

- Founded in 1990
- Initial funding from DoD to support defense suppliers
- 31 staff, multiple locations in West Virginia
- Serve 350 manufacturers in over 23 states per year



- More than 700 years of industry experience
- \$22million in leading-edge equipment
 - Multi-axis CNCs
 - Waterjet, laser cutters& injection molding
 - 3D printing in polymers, resins, carbon fiber & metals
- Design Engineering
- Reverse Engineering
- Product Development/ Prototyping

Technical Services





Quality Implementation



Quality practices open diversification opportunities in new markets and ensure customer satisfaction with continuous improvement.

- ISO 9001 Standards, including:
 - AS 9100 aerospace
 - IT 16949 automotive
 - ISO 14001 environmental
 - ISO 17025 testing labs
 - ISO 13485 medical devices
- Lean & Six Sigma
- Environmental & Energy
- Leadership training
- 99 percent certification rate



Workforce Development Career Skills

- Academic Programs
 - 1 and 2 Year academic degree programs
 - Partnership with Mountwest CTC
 - Machinist Technology/CNC with NIMS Credentials
 - Welding with AWS Credentials and a mobile lab
 - Coming Soon Adv. Manufacturing with maintenance, electronics, process controls, and robotics.
- Public Programs
 - Fast Track individualized training
 - Special Programs Military-to-Mfg & WV Women Work
 - Open Courses public group courses (Fusion 360 upcoming)
- More than 3,000 industry credentials





Workforce Development Customized Industry Training

Training customized specific to need industry needs and delivered on-site or at MAMC

- Over 26,000 employees trained
 - New hires
 - Upskilling incumbent workers
- Most popular topics
 - CAD/CAM software training
 - Machining/CNC
 Programming
 - Welding
 - Cross training
 - Precision measurement
 - Blueprint reading
 - Design engineering
 - Safety
 - Leadership/management
 - Emotional Intelligence





Workforce Development Apprenticeship and Pre-Apprenticeship

What is Apprenticeship Works?

- Nationally recognized model for apprenticeships
- \$4.5M funded initiative with the Department of Labor
- Assistance with development and alignment of pre-apprenticeship programs
- Designed to reduce cost to businesses
- Assist with the development of standards for uncovered occupations



Apprenticeship works!



Apprenticeship

What we offer

- Consulting services to develop, customize and implement a registered apprenticeship using nationally recognized standards
- Program sponsorship (management of DOL paperwork)
- Train-the-Trainer program for mentors
- Pre/post-assessment of employees' knowledge and skills
- Access to online materials (Tooling U or 180Skills/Workforge)
- Facilitation of online instruction via Tooling U
- Tracking software for On-the-Job Learning
- Reporting and tracking of Related Training Instruction (RTI)
- Follow-up assistance with apprentices
- Reporting assistance to provide feedback for company leadership
- · Connection to other services and providers for additional training




Common Occupational Skill Sets for Customized Training or Apprenticeship



- Additive Manufacturing/3D Printing Technician
- CNC Operator/ Programmer
- Assembly Technician
- Tool and Die Maker
- Maintenance Technician

- Welding Technician
- Industrial Mandatidar Teghnician
 Technician
 Die Setter
- Machinist Press Brake Operator
- Quality Controls Operator Technician
 - Molder
 - Core Maker
 - Pattern Maker
 - Maintenance Electrician
 - Engineering Assistant



High Performance

I have rock-solid math and literacy skills

I can use my skills to solve real-world problems

When needed, I learn new skills on my own

l execute my skills with care and persistence, striving for excellence

My self-confidence is well-earned

hard to hire / hard to train





The CSM Course builds High Performance

Used in high schools, adult education, workforce development, workplaces

The CSM Certificate <u>certifies</u> High Performance College credit + Hiring recognition



- WV Office of Adult Education
 - CSM is free for all adults with a personal coach



- WVU, other 4-years, WV Community and Technical Colleges
 - Satisfies gen-ed math requirements an associate/bachelor's degree
- Workforce West Virginia
 - Alternative to job search requirements for unemployment benefits
 - ► Employer checkbox for CSM hiring preferences in the state jobs database
- WV Manufacturers Association / WV Hospital Association / WV Oil & Gas Association / Chemical Alliance Zone
 - Encourage member endorsement of CSM in hiring
 - Use in employee upskilling
- CSM is an option for the 4th year high school math course

West Virginia

49th in high school math scores

44th in college-going

50th in percentage of adults with a bachelor's degree

Students graduating high school with college math requirement completed

Other states →

West Virginia → 60-70%



- deep remediation
- college math credit
- employability skills course & certificate
 - High Performance skills
- hiring preferences

Working 3-4-year target: 20,000+ West Virginians/year (including 12,000+ high school students)

- I agree that our organization will indicate that it "recognizes the value of the CSM Certificate in hiring decisions" in its job descriptions for applicable positions
- I agree that by checking this box, I am authorizing Excel Together West Virginia and the Workforce West Virginia state jobs database to list my company as one that recognizes the value of the CSM Certificate in its hiring decisions.

In return for checking the boxes on hiring preferences...

Your free benefits

- Excel Together WV will point CSM Certificate holders to your company
 - Access to highly qualified candidates
- Help arrange upskilling for your employees
 - General upskilling
 - Prior to advanced training, promotions
- Help in community outreach
 - CSM in schools
 - employee volunteers in the community

Closing Remarks





8TH ANNUAL MEETING & WINTER CONVENTION

2023 EVENT SPONSORS



COPPER SPONSOR





8[™] ANNUAL MEETING & WINTER CONVENTION

2023 CORPORATE PARTNERS

DIAMOND

















































